

County of Riverside DEPARTMENT OF ENVIRONMENTAL HEALTH

www.rivcoeh.org

FOOD ESTABLISHMENT INSPECTION FORM

FACILITY NAME From Mouth To Mouth							DATE TIME IN 11:15 AM			11:53 AM	
					FACILITY DESCRIPTION Not Applicable						
PERMIT HOLDER					EMAIL						
SCH Corp						chik_mim5@	hotmail.com		Major Vi	olations	0
PERMIT#	EXPIRATION DATE	SERVICE	REINSPECTION DATE	FACILITY PHONE #	PE	DISTRICT	INSPECTOR NAME				
PR0089156	10/31/2024	Follow-up inspection	Next Routine	(760)668-7812	2620	0025	Shakeya Rhodes		Points De	ducted	1

The conditions listed below correspond to violations of the California Health and Safety Code and/or Riverside County Ordinances and must be corrected as indicated by the enforcement officer. The Department of Environmental Health appreciates your cooperation.

Failure to correct listed violation(s) prior to the designated compliance date may necessitate an additional reinspection at a charge determined by Riverside County Ordinance 640.

Major / Minor Violations: Major Violations are those that pose an imminent risk to public health and warrant immediate closure of the food facility or immediate correction. Minor Violations are those violations that do not pose an imminent public health risk, but do warrant correction. GRADE REPRESENTS THE FOLLOWING RANGES: A = 100-90 Passed inspection / meets minimum health standards. B = 89-80 Did not pass inspection / does not meet minimum health standards. C = 79-0 Failed inspection / conditions exist which may pose a potential or actual threat to public health and safety. The facility is required to display a grade card in a conspicuous place selected by the Enforcement Officer. The grade card shall not be concealed and can only be removed or relocated by the Enforcement Officer per County Ordinance 492 / County Code Section 8.40.020



n = In compliance

COS = Corrected on-site

N/O = Not observed

N/A = Not applicable

OUT = Out of compliance

_				_		
			DEMONSTRATION OF KNOWLEDGE	cos	MAJ	OUT
(h)		N/A	1. Food safety certification			2
			EMPLOYEE HEALTH AND HYGIENIC PRACTICES			
ln			2. Communicable disease; reporting, restrictions and exclusions		4	
ln	N/O		3. No persistent discharge from eyes, nose, and mouth			2
ln	N/O		4. Proper eating, tasting, drinking or tobacco use			2
			PREVENTING CONTAMINATION BY HANDS			
ln	N/O		5. Hands clean and properly washed; gloves used properly		4	2
ln			6. Adequate handwashing facilities supplied and accessible			2
			TIME AND TEMPERATURE RELATIONSHIPS			
\subseteq	N/O	N/A	7. Proper hot and cold holding temperatures		4	2
ln	N/O	N/A	8. Time as a public health control; procedures and records		4	2
ln	N/O	N/A	9. Proper cooling methods		4	2
ln	N/O	N/A	10. Proper cooking time and temperature		4	2
In	N/O	N/A	11. Proper reheating procedures for hot holding		4	
			PROTECTION FROM CONTAMINATION			
ln	N/O	N/A	12. Returned and re-service of food			2
(=)			13. Food: unadulterated, no spoilage, no contamination		4	2
ln	N/O	N/A	14. Food contact surfaces: clean and sanitized		4	2

			FOOD FROM APPROVED SOURCES	cos	MAJ	OUT
ln			15. Food obtained from approved sources		4	2
In	N/O	N/A	16. Compliance with shell stock tags, condition, display			2
In	N/O	N/A	17. Compliance with Gulf Oyster regulations			2
			CONFORMANCE WITH APPROVED PROCEDURES			
ln		N/A	18. Compliance with variance, specialized process, and HACCP			2
			plan CONSUMER ADVISORY			
In		N/A	Written disclosure and reminder statements provided for raw or undercooked foods			1
			SCHOOL AND HEALTHCARE PROHIBITED FOODS			
In		N/A	20. Licensed health care facilities / public and private schools; prohibited foods not offered		4	2
			WATER / HOT WATER			
(h)			21. Hot and cold water available		4	2
			Water Temperature 125.4F at 3-compartment sink°F	•		
			LIQUID WASTE DISPOSAL			
In			22. Sewage and wastewater properly disposed		4	2
			VERMIN			
ln			23. No rodents, insects, birds, or animals		4	2
ln		N/A	24. Vermin proofing, air curtains, self-closing doors			1

SUPERVISION / PERSONAL CLEANLINESS	OUT
25. Person in charge present and performs duties, demostration of knowledge	2
26. Personal cleanliness and hair restraints	1
GENERAL FOOD SAFETY REQUIREMENTS	
27. Approved thawing methods, frozen food storage	1
28. Food separated and protected from contamination	2
29. Washing fruits and vegetables	1
30. Toxic substances properly identified, stored, used	1
FOOD STORAGE / DISPLAY / SERVICE	
31. Adequate food storage; food storage containers identified	1
32. Consumer self-service	1
33. Food properly labeled; honestly presented; menu labeling	1

EQUIPMENT / UTENSILS / LINENS	OUT
34. Utensils and equipment approved, good repair	1
35. Warewashing: installed, maintained, proper use, test materials	1
36. Equipment / utensils: installed, clean, adequate capacity	1
37. Equipment, utensils, and linens: storage and use	1
38. Adequate ventilation and lighting; designated areas, use	1
39. Thermometers provided and accurate	1
40. Wiping cloths: properly used and stored	1
PHYSICAL FACILITIES	
41. Plumbing: properly installed, good repair	1
42. Refuse properly disposed; facilities maintained	1
43. Toilet facilities: properly constructed, supplied, cleaned	0
44. Premises; personal item storage and cleaning item storage	1

PERMANENT FOOD FACILITIES	OUT			
45. Floors, walls, ceilings: good repair / fully enclosed	1			
46. Floors, walls, and ceilings: clean				
47. No unapproved private homes / living or sleeping quarters	1			
SIGNS / REQUIREMENTS				
48. Last inspection report available				
49. Food Handler certifications available, current, and complete				
50. Grade card and signs posted, visible				
COMPLIANCE AND ENFORCEMENT				
51. Plans approved / submitted				
52. Permit available / current				
53. Permit suspended / revoked				
54. Voluntary condemnation				
55. Impound				

DAQRIHQFB 2/24/2024 V 1.23 Page 1 of 2



County of Riverside DEPARTMENT OF ENVIRONMENTAL HEALTH

www.rivcoeh.org

FOOD ESTABLISHMENT INSPECTION FORM

FACILITY NAME		PERMIT#
From Mouth To Mouth	2/23/2024	PR0089156

1. FOOD SAFETY CERTIFICATION



Inspector Comments: Observed a copy of the food manager training course completion certificate dated 2/22/24. Ensure employee successfully completes the test and has a copy of the certificate available on-site for inspection.

Violation Description: Food facilities that prepare, handle or serve non-prepackaged potentially hazardous food, shall have an employee who has passed an approved food safety certification examination. Food safety certificate must be maintained at the food facility and made available for inspection. (113947.1 - 113947.5)

6. ADEQUATE HANDWASHING FACILITIES SUPPLIED & ACCESSIBLE

POINTS



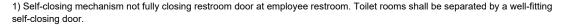
Inspector Comments: Observed missing permanently installed soap dispenser inside customer restroom. Soap was available inside single-use soap pump. Soap and paper towels (or drying device) shall be provided in approved dispensers.

Violation Description: Adequate facilities exclusively for handwashing shall be provided in food preparation areas and within toilet rooms. Handwashing soap, and towels or drying device, shall be provided in dispensers. Handwashing facilities shall be clean, unobstructed, and accessible at all times for employee use. (113953, 113953.1, 113953.2, 114067(f), 114143 (e))

43. TOILET FACILITIES: PROPERLY CONSTRUCTED, SUPPLIED, CLEANED

POINTS

Inspector Comments: Observed the following:



2) No toilet paper available inside employee restroom. Toilet tissue shall be provided in a permanently installed dispenser at each toilet.

Violation Description: Toilet facilities shall be maintained clean, sanitary, and in good repair. Toilet rooms shall be separated by a well-fitting self-closing door. Toilet tissue shall be provided in a permanently installed dispenser at each toilet. Toilet facilities shall be provided for patrons in establishments with more than 20,000 sq. ft. and in establishments offering on-site consumption. (114250, 114250.1, 114276)

Overall Inspection Comments

This re-inspection was conducted due to the closure of the facility due to no hot water and overflowing floor sinks and floor drains. At time of inspection hot water was measured at 125.4F and all floors sinks and floor drains were properly draining. At this time, all violations from the previous inspection report have been corrected except for those listed above. "Facility Closed" sign removed and "A" placard posted. Facility is re-opened for business.

Did you know that effective January 1, 2018, the California Health and Safety Code was amended to make it easier for food facilities to donate food? Please consider donating your excess food product to a local food bank, pantry, or soup kitchen. As a good faith food donor, you are protected from civil and criminal liability if the food product later causes harm to its recipient, unless the injury is a direct result of gross negligence or intentional misconduct in the preparation or handling of the donated food. See Section 171425 of the Civil Code and Sections 114432 to 114434 inclusive of the Health and Safety Code. For more information visit our website at www.rivcoeh.org.

Signature	
Signature not captured due to COVID 19 pandemic.	Shakuyh Rhodes
Person in Charge	Shakeya Rhodes Environmental Health Specialist
02/23/2024	02/23/2024

DAQRIHQFB 2/24/2024 V 1.23 Page 2 of 2

REASONS FOR IMMEDIATE CLOSURE OF A FOOD FACILITY

Per California Health and Safety Code Section 114409 (a):

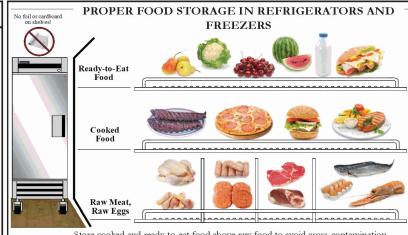
"If any imminent health hazard is found, unless the hazard is immediately corrected, an enforcement officer may temporarily suspend the permit and order the food facility immediately closed."

A food facility may be closed for any of the following reasons:

- · Overflowing sewage (inside or outside the facility)
- · No potable water
- · No hot water
- · No electricity
- · Rodent or insect infestation
- Any other conditions at the facility that may create an imminent public health risk

In addition to the reasons above, Per California Heath and Safety Code Section 114411:

"The enforcement agency may, after providing opportunity for a hearing, modify, suspend, or revoke a permit for serious or repeated violations of any requirement of this part or for interference in the performance of the duty of the enforcement officer."



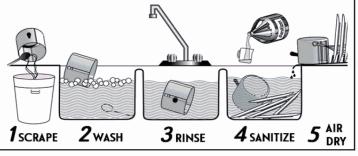
Store cooked and ready-to-eat food above raw food to avoid cross-contamination.

Keep all food covered to prevent contamination

MANUAL SANITIZING OF EQUIPMENT AND UTENSILS USING A THREE COMPARTMENT SINK

- 1. SCRAPE, clean, or soak items as necessary before washing.
- 2. WASH items in detergent and hot water of at least 100°F in the first sink.
- 3. RINSE items in clear water in the second sink
- 4. SANITIZE by submerging each item in a sanitizing solution in the third sink. Use one of the following sanitizing methods:
 - \bullet 100ppm of a chlorine based sanitizer for a minimum of 30 seconds in the solution
 - 200ppm of a quaternary ammonium based sanitizer for a minimum of 60 seconds in the solution
 - \bullet 25ppm of an iodine based sanitizer for a minimum of 60 seconds in the solution
 - Water at a temperature of 171°F for a minimum of 30 seconds in solution

5. AIR DRY all items on the drain board.



PROPER COOLING OF FOOD IN YOUR FACILITY

Potentially hazardous foods should always be rapodly cooled.

TIME IS THE KEY FACTOR IN PROPER COOLING

- Foods must cool from 135°F to 70°F in 2 hours or less
- Foods must cool from 70°F to 41°F in 4 hours or less

Use one of the following methods to cool food properly:

- Break large foods down into smaller portions and place in shallow pans no more than 4 inches deep. Metal pans cool better than glass or plastic pans.
- Add ice as an ingredient to replace water used in the recipe.
- Place foods within an ice bath and frequently stir the foods to speed the cooling process.
- · Loosely cover foods so that heat and steam can escape during cooling.
- Arrange containers within a refrigeration unit so that air can flow properly around containers.
- Use special equipment like chill paddles or blast chillers to rapidly bring down food temperature.

Use an accurate thermometer to verify the food is being cooled within proper timeframes

PROPER FOOD THAWING METHODS

- Under refrigeration
- 2. In a microwave oven on "defrost"
 - Submerged under cold running water in an approved preparation sink for no longer than 2 hours
 - As part of the cooking process




INTERNAL COOKING TEMPERATURES

Use a probe thermometer to take internal cooking temperatures



Food temperature cannot be felt - use your probe thermometer!



FOR QUESTIONS OR COMMENTS CONTACT YOUR LOCAL AREA OFFICE

BLYTHE 60 N Broadw

260 N Broadway Blythe, CA 92225 Phone 760-921-5090 Fax 760-921-5085 CORONA 2275 S Main St #204 Corona, CA 92882 Phone 951-273-9140 Fax 951-520-8319 HEMET 800 S Sanderson Ave #200 Hemet, CA 92545 Phone 951-766-2824

Fax 951-766-7874

INDIO 47-950 Arabia St #A Indio, CA 92201 Phone 760-863-8287 Fax 760-863-8303 MURRIETA 30135 Technology Dr #250 Murrieta, CA 92563 Phone 951-461-0284 Fax 951-461-0245 PALM SPRINGS 554 S Paseo Dorotea Palm Springs, CA 92264 Phone 760-320-1048 Fax 760-320-1470 RIVERSIDE 4065 County Circle Dr #104 Riverside, CA 92503 Phone 951-358-5172 Fax 951-358-5017

DES-31 (REV 10/18)