

County of Riverside DEPARTMENT OF ENVIRONMENTAL HEALTH

www.rivcoeh.org

FOOD ESTABLISHMENT INSPECTION FORM

FACILITY NAME Pho TYC						DATE TIME IN 4:00 PM		5:00 PM			
ADDRESS 32475 Clinton Keith Rd Ste #107, Wildomar, CA 92595						FACILITY DESCRIPTION Not Applicable					
PERMIT HOLDER						EMAIL					
Tuan Van Pham						tuanvan6064	@yahoo.com		Major Vi	olations	0
PERMIT #	EXPIRATION DATE	SERVICE	REINSPECTION DATE	FACILITY PHONE #	PE	DISTRICT	INSPECTOR NAME				
PR0039365	10/31/2022	Routine inspection	10/28/2022	(951)609-1636	3620	0044	Stephen Zepeda		Points De	ducted	8

The conditions listed below correspond to violations of the California Health and Safety Code and/or Riverside County Ordinances and must be corrected as indicated by the enforcement officer. The Department of Environmental Health appreciates your cooperation.

Failure to correct listed violation(s) prior to the designated compliance date may necessitate an additional reinspection at a charge determined by Riverside County Ordinance 640.

Major / Minor Violations: Major Violations are those that pose an imminent risk to public health and warrant immediate closure of the food facility or immediate correction. Minor Violations are those violations that do not pose an imminent public health risk, but do warrant correction. GRADE REPRESENTS THE FOLLOWING RANGES: A = 100-90 Passed inspection / meets minimum health standards. B = 89-80 Did not pass inspection / does not meet minimum health standards. C = 79-0 Failed inspection / conditions exist which may pose a potential or actual threat to public health and safety. The facility is required to display a grade card in a conspicuous place selected by the Enforcement Officer. The grade card shall not be concealed and can only be removed or relocated by the Enforcement Officer per County Ordinance 492 / County Code Section 8.40.020



In = In compliance

COS = Corrected on-site

N/O = Not observed

N/A = Not applicable

OUT = Out of compliance

_				_		
			DEMONSTRATION OF KNOWLEDGE	cos	MAJ	OUT
(h)		N/A	1. Food safety certification			2
			Food Safety/Thanhvan T Do/ 2/06/23			
			EMPLOYEE HEALTH AND HYGIENIC PRACTICES			
ln			2. Communicable disease; reporting, restrictions and exclusions		4	
ln	N/O		3. No persistent discharge from eyes, nose, and mouth			2
ln	N/O		4. Proper eating, tasting, drinking or tobacco use			2
			PREVENTING CONTAMINATION BY HANDS			
ln	N/O		5. Hands clean and properly washed; gloves used properly		4	2
ln			6. Adequate handwashing facilities supplied and accessible			2
			TIME AND TEMPERATURE RELATIONSHIPS			
ln	N/O	N/A	7. Proper hot and cold holding temperatures		4	2
In	N/O	(N/A	8. Time as a public health control; procedures and records		4	2
ln	N/O	N/A	9. Proper cooling methods		4	2
In	N/O	N/A	10. Proper cooking time and temperature		4	2
ln	N/O	N/A	11. Proper reheating procedures for hot holding		4	
			PROTECTION FROM CONTAMINATION			
(E)	N/O	N/A	12. Returned and re-service of food			2
ln			13. Food: unadulterated, no spoilage, no contamination		4	2
In	N/O	N/A	14. Food contact surfaces: clean and sanitized	+	4	2
			100ppm chlorine manual /	•		

			FOOD FROM APPROVED SOURCES	cos	MAJ	OUT
ln			15. Food obtained from approved sources		4	2
In	N/O	N/A	16. Compliance with shell stock tags, condition, display			2
ln	N/O	N/A	17. Compliance with Gulf Oyster regulations			2
			CONFORMANCE WITH APPROVED PROCEDURES			
ln		N/A	18. Compliance with variance, specialized process, and HACCP			2
			plan			
			CONSUMER ADVISORY			
In		N/A	19. Written disclosure and reminder statements provided for raw or			1
			undercooked foods			
			SCHOOL AND HEALTHCARE PROHIBITED FOODS			
ln		(N/A	20. Licensed health care facilities / public and private schools; prohibited foods not offered		4	2
			WATER / HOT WATER			
(h)			21. Hot and cold water available		4	2
			Water Temperature 140F at 3 comp sink°F	•		
			LIQUID WASTE DISPOSAL			
In			22. Sewage and wastewater properly disposed		4	2
			VERMIN			
In			23. No rodents, insects, birds, or animals		4	2
(In)		N/A	24. Vermin proofing, air curtains, self-closing doors			1

SUPERVISION / PERSONAL CLEANLINESS	OUT		
25. Person in charge present and performs duties, demostration of knowledge	2		
26. Personal cleanliness and hair restraints			
GENERAL FOOD SAFETY REQUIREMENTS			
27. Approved thawing methods, frozen food storage	1		
28. Food separated and protected from contamination	2		
29. Washing fruits and vegetables	1		
30. Toxic substances properly identified, stored, used			
FOOD STORAGE / DISPLAY / SERVICE			
31. Adequate food storage; food storage containers identified	1		
32. Consumer self-service	1		
33. Food properly labeled; honestly presented; menu labeling	1		

EQUIPMENT / UTENSILS / LINENS	OUT		
34. Utensils and equipment approved, good repair			
 Warewashing: installed, maintained, proper use, test materials 	1		
36. Equipment / utensils: installed, clean, adequate capacity	1		
37. Equipment, utensils, and linens: storage and use	1		
38. Adequate ventilation and lighting; designated areas, use	1		
39. Thermometers provided and accurate			
40. Wiping cloths: properly used and stored			
PHYSICAL FACILITIES			
41. Plumbing: properly installed, good repair	1		
42. Refuse properly disposed; facilities maintained			
43. Toilet facilities: properly constructed, supplied, cleaned	1		
44. Premises; personal item storage and cleaning item storage	1		

PERMANENT FOOD FACILITIES	OUT			
45. Floors, walls, ceilings: good repair / fully enclosed	1			
46. Floors, walls, and ceilings: clean	1			
47. No unapproved private homes / living or sleeping quarters				
SIGNS / REQUIREMENTS				
48. Last inspection report available				
49. Food Handler certifications available, current, and complete	1			
50. Grade card and signs posted, visible				
COMPLIANCE AND ENFORCEMENT				
51. Plans approved / submitted				
52. Permit available / current				
53. Permit suspended / revoked				
54. Voluntary condemnation				
55. Impound				

DAZLDLYBL 11/1/2022 11:22 PM V 1.23 Page 1 of 3



County of Riverside DEPARTMENT OF ENVIRONMENTAL HEALTH

www.rivcoeh.org

FOOD ESTABLISHMENT INSPECTION FORM

FACILITY NAME	DATE	PERMIT #
Pho TYC	6/28/2022	PR0039365

14. FOOD CONTACT SURFACES; CLEAN AND SANITIZED

POINTS

Inspector Comments:

Measured the concentration of the sanitizer underneath the 3 compartment sink to be at 25ppm. Ensure that sanitizer is being tested prior to use and measures at least 100ppm when using chlorine.

Violation Description: All food contact surfaces of utensils and equipment shall be properly cleaned and sanitized. Food contact surfaces shall be clean to the sight and touch, no accumulation of dust, dirt, food residue, and other debris. (114097, 114099.1, 114099.2, 114099.4, 114099.6, 114099.7, 114101(b-d), 114105, 114109, 114111, 114113, 114115, 114117, 114118, 114123, 114125(b), 114130.2, 114130.5, 114141)

21. HOT AND COLD WATER AVAILABLE

POINTS

Inspector Comments:

Observed the water ot be at 85F at initial inspection. Facility was closed due to no hot water available. Observed the water to be at 140F at the 3 comp sink during re inspection.

Violation Description: An adequate, protected, pressurized, potable supply of hot water and cold water shall be provided at all times. Hot water of at least 120°F must be provided for facilities with unpackaged food or packaged potentially hazardous food. Handwashing facilities shall be equipped to provide warm water for at least 15 seconds. (113953(c), 114189, 114192 (a,d), 114192.1, 114195)

23. NO RODENTS, INSECTS, BIRDS, OR ANIMALS

POINTS

Inspector Comments:

Observed several dead cockroaches throughout the facility. Observed in the following areas:

- -Inside a metal pot on the stove
- -behind the domestic freezer
- -Inside the restroom

Remove all evidence of cockroaches in the facility.

Facility currently has pest control by the name of "Lloyd Pest Control" last service date was conducted in April 2022. Perform a service as soon as possible and email service report to Szepeda@rivco.org within 2 weeks.

Violation Description: Each food facility shall be kept free of vermin. Only approved animals, such as service animals or decorative fish in aquariums, are permitted inside a food facility. (114259.1, 114259.4, 114259.5)

31. ADEQUATE FOOD STORAGE; FOOD STORAGE CONTAINERS IDENTIFIED

POINTS

Inspector Comments:

Provide food safe containers inside of the standing refrigerator. Observed plastic bags and styrofoam containers used for storage

Violation Description: Food shall be stored in approved containers and labeled as to contents. Food shall be stored at least 6" above the floor on approved shelving. (114047, 114049, 114051, 114053, 114055, 114067(h), 114069(b))

34. UTENSILS AND EQUIPMENT APPROVED, GOOD REPAIR

POINTS

Inspector Comments:

Observed a faucet at the wok station to be continuously running causing metal pan to overflow and water to fall into the grill area. Repair the faucet in an approved manner.

Violation Description: All utensils and equipment shall be approved and in good repair. (114130, 114130.1-114130.6, 114132, 114133, 114137, 114177, 114257)

V 1.23 DAZLDLYBL 11/1/2022 11:22 PM Page 2 of 3



County of Riverside DEPARTMENT OF ENVIRONMENTAL HEALTH

www.rivcoeh.org

FOOD ESTABLISHMENT INSPECTION FORM

FACILITY NAME	DATE	PERMIT#
Pho TYC	6/28/2022	PR0039365

36. EQUIPMENT / UTENSILS PROPERLY INSTALLED, CLEAN; ADEQUATE CAPACITY



Inspector Comments:

Clean the following equipment:

- -The catch pans underneath the cook line
- -The fryer cabinet
- -Mop sink area
- -Hood filters
- -Cooking equipment at the cook line
- -Inside unused refrigeration units

Violation Description: All utensils and equipment shall be clean and installed in an approved manner. Equipment type and quantity shall be adequate for the operation.(114115, 114130.3, 114139, 114153, 114163, 114165, 114167, 114169, 114175, 114180, 114182, 114257)

46. FLOORS, WALLS, AND CEILINGS: CLEAN



Inspector Comments:

Clean the following areas:

- -The floor underneath the cook line
- -The walls in the cook line
- -Behind the domestic refrigerator
- -Underneath the 3 compartment sink
- -The dry storage area

Violation Description: Floors, walls, and ceilings shall be maintained clean. (114257, 114268.1)

Overall Inspection Comments

No summary comments have been made for this inspection.

Did you know that effective January 1, 2018, the California Health and Safety Code was amended to make it easier for food facilities to donate food? Please consider donating your excess food product to a local food bank, pantry, or soup kitchen. As a good faith food donor, you are protected from civil and criminal liability if the food product later causes harm to its recipient, unless the injury is a direct result of gross negligence or intentional misconduct in the preparation or handling of the donated food. See Section 171425 of the Civil Code and Sections 114432 to 114434 inclusive of the Health and Safety Code. For more information visit our website at www.rivcoeh.org.

Signature		
Signature not captured due to COVID 19 pandemic.	Stophen Depela	
Thaivh-Vari Thi Do	Stephen Zepeda	
Person in Charge	Environmental Health Specialist	
06/28/2022	06/28/2022	

V 1.23 DAZLDLYBL 11/1/2022 11:22 PM Page 3 of 3

REASONS FOR IMMEDIATE CLOSURE OF A FOOD FACILITY

Per California Health and Safety Code Section 114409 (a):

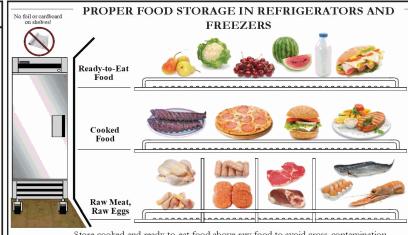
"If any imminent health hazard is found, unless the hazard is immediately corrected, an enforcement officer may temporarily suspend the permit and order the food facility immediately closed."

A food facility may be closed for any of the following reasons:

- · Overflowing sewage (inside or outside the facility)
- · No potable water
- · No hot water
- · No electricity
- · Rodent or insect infestation
- Any other conditions at the facility that may create an imminent public health risk

In addition to the reasons above, Per California Heath and Safety Code Section 114411:

"The enforcement agency may, after providing opportunity for a hearing, modify, suspend, or revoke a permit for serious or repeated violations of any requirement of this part or for interference in the performance of the duty of the enforcement officer."



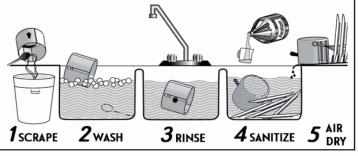
Store cooked and ready-to-eat food above raw food to avoid cross-contamination.

Keep all food covered to prevent contamination

MANUAL SANITIZING OF EQUIPMENT AND UTENSILS USING A THREE COMPARTMENT SINK

- 1. SCRAPE, clean, or soak items as necessary before washing.
- 2. WASH items in detergent and hot water of at least 100°F in the first sink.
- 3. RINSE items in clear water in the second sink
- 4. SANITIZE by submerging each item in a sanitizing solution in the third sink. Use one of the following sanitizing methods:
 - \bullet 100ppm of a chlorine based sanitizer for a minimum of 30 seconds in the solution
 - 200ppm of a quaternary ammonium based sanitizer for a minimum of 60 seconds in the solution
 - \bullet 25ppm of an iodine based sanitizer for a minimum of 60 seconds in the solution
 - Water at a temperature of 171°F for a minimum of 30 seconds in solution

5. AIR DRY all items on the drain board.



PROPER COOLING OF FOOD IN YOUR FACILITY

Potentially hazardous foods should always be rapodly cooled.

TIME IS THE KEY FACTOR IN PROPER COOLING

- Foods must cool from 135°F to 70°F in 2 hours or less
- Foods must cool from 70°F to 41°F in 4 hours or less

Use one of the following methods to cool food properly:

- Break large foods down into smaller portions and place in shallow pans no more than 4 inches deep. Metal pans cool better than glass or plastic pans.
- Add ice as an ingredient to replace water used in the recipe.
- Place foods within an ice bath and frequently stir the foods to speed the cooling process.
- · Loosely cover foods so that heat and steam can escape during cooling.
- Arrange containers within a refrigeration unit so that air can flow properly around containers.
- Use special equipment like chill paddles or blast chillers to rapidly bring down food temperature.

Use an accurate thermometer to verify the food is being cooled within proper timeframes

PROPER FOOD THAWING METHODS

- Under refrigeration
- 2. In a microwave oven on "defrost"
 - Submerged under cold running water in an approved preparation sink for no longer than 2 hours
 - As part of the cooking process




INTERNAL COOKING TEMPERATURES

Use a probe thermometer to take internal cooking temperatures



Food temperature cannot be felt - use your probe thermometer!



FOR QUESTIONS OR COMMENTS CONTACT YOUR LOCAL AREA OFFICE

BLYTHE 60 N Broadw

260 N Broadway Blythe, CA 92225 Phone 760-921-5090 Fax 760-921-5085 CORONA 2275 S Main St #204 Corona, CA 92882 Phone 951-273-9140 Fax 951-520-8319 HEMET 800 S Sanderson Ave #200 Hemet, CA 92545 Phone 951-766-2824

Fax 951-766-7874

INDIO 47-950 Arabia St #A Indio, CA 92201 Phone 760-863-8287 Fax 760-863-8303 MURRIETA 30135 Technology Dr #250 Murrieta, CA 92563 Phone 951-461-0284 Fax 951-461-0245 PALM SPRINGS 554 S Paseo Dorotea Palm Springs, CA 92264 Phone 760-320-1048 Fax 760-320-1470 RIVERSIDE 4065 County Circle Dr #104 Riverside, CA 92503 Phone 951-358-5172 Fax 951-358-5017

DES-31 (REV 10/18)