

County of Riverside DEPARTMENT OF ENVIRONMENTAL HEALTH

www.rivcoeh.org

FOOD ESTABLISHMENT INSPECTION FORM

FACILITY NAME Los Victor Mexican Food						DATE TIME IN 10:00 AM		11:00 AM			
					FACILITY DESCRIPTION Not Applicable						
PERMIT HOLDER					EMAIL						
Rocio Valenciano					valencianoro	cio122		Major Vi	olations	0	
PERMIT#	EXPIRATION DATE	SERVICE	REINSPECTION DATE	FACILITY PHONE #	PE	DISTRICT	INSPECTOR NAME				
PR0068902	02/28/2020	Follow-up inspection	Next Routine	(951)849-0171	3620	0012	Beatriz Cornejo		Points De	ducted	5

The conditions listed below correspond to violations of the California Health and Safety Code and/or Riverside County Ordinances and must be corrected as indicated by the enforcement officer. The Department of Environmental Health appreciates your cooperation.

Failure to correct listed violation(s) prior to the designated compliance date may necessitate an additional reinspection at a charge determined by Riverside County Ordinance 640.

Major / Minor Violations: Major Violations are those that pose an imminent risk to public health and warrant immediate closure of the food facility or immediate correction. Minor Violations are those violations that do not pose an imminent public health risk, but do warrant correction. GRADE REPRESENTS THE FOLLOWING RANGES: A = 100-90 Passed inspection / meets minimum health standards. B = 89-80 Did not pass inspection / does not meet minimum health standards. C = 79-0 Failed inspection / conditions exist which may pose a potential or actual threat to public health and safety. The facility is required to display a grade card in a conspicuous place selected by the Enforcement Officer. The grade card shall not be concealed and can only be removed or relocated by the Enforcement Officer per County Ordinance 492 / County Code Section 8.40.020



In = In compliance

COS = Corrected on-site

N/O = Not observed

N/A = Not applicable

OUT = Out of compliance

_				_		
			DEMONSTRATION OF KNOWLEDGE	cos	MAJ	OUT
In		N/A	1. Food safety certification			2
			EMPLOYEE HEALTH AND HYGIENIC PRACTICES			
ln			2. Communicable disease; reporting, restrictions and exclusions		4	
ln	N/O		3. No persistent discharge from eyes, nose, and mouth			2
(<u>s</u>)	N/O		4. Proper eating, tasting, drinking or tobacco use			2
			PREVENTING CONTAMINATION BY HANDS			
(E)	N/O		5. Hands clean and properly washed; gloves used properly		4	2
(E)			6. Adequate handwashing facilities supplied and accessible			2
			TIME AND TEMPERATURE RELATIONSHIPS			
ln	N/O	N/A	7. Proper hot and cold holding temperatures		4	2
In	N/O	N/A	8. Time as a public health control; procedures and records		4	2
In	N/O	N/A	9. Proper cooling methods		4	2
In	N/O	N/A	10. Proper cooking time and temperature		4	2
In	N/O	N/A	11. Proper reheating procedures for hot holding		4	
			PROTECTION FROM CONTAMINATION			
(E)	N/O	N/A	12. Returned and re-service of food			2
(E)			13. Food: unadulterated, no spoilage, no contamination		4	2
ln	N/O	N/A	14. Food contact surfaces: clean and sanitized		4	2

			FOOD FROM APPROVED SOURCES	cos	MAJ	OUT
ln			15. Food obtained from approved sources		4	2
In	N/O	N/A	16. Compliance with shell stock tags, condition, display			2
In	N/O	N/A	17. Compliance with Gulf Oyster regulations			2
			CONFORMANCE WITH APPROVED PROCEDURES			
In		N/A	18. Compliance with variance, specialized process, and HACCP			2
			plan CONSUMER ADVISORY			
			CONSUMER ADVISORY			
In		(N/A	19. Written disclosure and reminder statements provided for raw or			1
			undercooked foods			
			SCHOOL AND HEALTHCARE PROHIBITED FOODS			
(h)		N/A	20. Licensed health care facilities / public and private schools; prohibited foods not offered		4	2
			WATER / HOT WATER			
(h)			21. Hot and cold water available		4	2
			Water Temperature 121F at the 3-Compartment sink°F		•	
			LIQUID WASTE DISPOSAL			
(h)			22. Sewage and wastewater properly disposed		4	2
			VERMIN			
(h)			23. No rodents, insects, birds, or animals		4	2
(In)		N/A	24. Vermin proofing, air curtains, self-closing doors			1

SUPERVISION / PERSONAL CLEANLINESS	OUT
25. Person in charge present and performs duties, demostration of knowledge	2
26. Personal cleanliness and hair restraints	1
GENERAL FOOD SAFETY REQUIREMENTS	
27. Approved thawing methods, frozen food storage	1
28. Food separated and protected from contamination	2
29. Washing fruits and vegetables	1
30. Toxic substances properly identified, stored, used	1
FOOD STORAGE / DISPLAY / SERVICE	
31. Adequate food storage; food storage containers identified	1
32. Consumer self-service	1
33. Food properly labeled; honestly presented; menu labeling	1

EQUIPMENT / UTENSILS / LINENS	OUT
34. Utensils and equipment approved, good repair	1
 Warewashing: installed, maintained, proper use, test materials 	1
36. Equipment / utensils: installed, clean, adequate capacity	1
37. Equipment, utensils, and linens: storage and use	1
38. Adequate ventilation and lighting; designated areas, use	1
39. Thermometers provided and accurate	1
40. Wiping cloths: properly used and stored	1
PHYSICAL FACILITIES	
41. Plumbing: properly installed, good repair	1
42. Refuse properly disposed; facilities maintained	1
43. Toilet facilities: properly constructed, supplied, cleaned	1
44. Premises; personal item storage and cleaning item storage	1

PERMANENT FOOD FACILITIES	OUT		
45. Floors, walls, ceilings: good repair / fully enclosed	1		
46. Floors, walls, and ceilings: clean	1		
47. No unapproved private homes / living or sleeping quarters	1		
SIGNS / REQUIREMENTS			
48. Last inspection report available			
49. Food Handler certifications available, current, and complete	1		
50. Grade card and signs posted, visible			
COMPLIANCE AND ENFORCEMENT			
51. Plans approved / submitted			
52. Permit available / current			
53. Permit suspended / revoked			
54. Voluntary condemnation			
55. Impound			

DAV88QTKU 12/2/2019 6:20 PM V 1.21 Page 1 of 3



County of Riverside DEPARTMENT OF ENVIRONMENTAL HEALTH

www.rivcoeh.org

FOOD ESTABLISHMENT INSPECTION FORM

FACILITY NAME	DATE	PERMIT#
Los Victor Mexican Food	12/2/2019	PR0068902

36. EQUIPMENT / UTENSILS PROPERLY INSTALLED, CLEAN; ADEQUATE CAPACITY

POINTS

Inspector Comments: All equipment and utensils shall be kept clean and free of an accumulation of dust, dirt, food residue, and other debris. Clean and maintain the following:

1. Heavy debris/grease on top, below, behind, and in between single burner ranges, flat grill, and deep fryer.

Violation Description: All utensils and equipment shall be clean and installed in an approved manner. Equipment type and quantity shall be adequate for the operation.(114115, 114130.3, 114139, 114153, 114163, 114165, 114167, 114169, 114175, 114180, 114182, 114257)

45. FLOORS, WALLS, CEILING: GOOD REPAIR / FULLY ENCLOSED

POINTS

1

Inspector Comments: The floors, walls, ceilings of a food facility shall be an approved type, have durable, smooth, nonabsorbent, and washable surfaces, and shall be maintained in good repair. Observed dilapidated attached outdoor storage area; door and door frame observed on the floor exposing further vermin harborage areas. Facility must repair storage area to further vermin exclude by 12/9/19.

Violation Description: The floors, walls, ceilings finishes must be of an approved material, durable, smooth, nonabsorbent, and easily cleanable. Food facilities shall be fully enclosed. (114143 (d), 114257, 114266, 114268, 114271, 114272)

49. FOOD HANDLER CERTIFICATIONS AVAILABLE, CURRENT, COMPLETE

POINTS



Inspector Comments: All employees who handle food, utensils, or food equipment shall have a valid Riverside County Food Handler Certificate within one week of commencing work. Facility observed missing Riverside County Food Handler cards. Per Administrative Hearing, ensure all employees have completed approved Riverside County Food Handlers by no later than 12/3/19.

Violation Description: County of Riverside Environmental Health Food Handler Certification(s) are available and current for all employees who prepare, store, or serve exposed food. (Riverside County Ordinance 567)

V 1.21 DAV88QTKU 12/2/2019 6:20 PM Page 2 of 3



County of Riverside DEPARTMENT OF ENVIRONMENTAL HEALTH

www.rivcoeh.org

FOOD ESTABLISHMENT INSPECTION FORM

FACILITY NAME	DATE	PERMIT #
Los Victor Mexican Food	12/2/2019	PR0068902

Overall Inspection Comments

Re-inspection conducted per facility's request following the facility closure and failed routine inspection on 11/26/19. An Administrative Hearing conducted at facility on 11/27/19; facility remained closed due to continued cockroach activity on that date. Joint re-inspection conducted today, 12/2/19, by J. Roy and B. Cornejo. Facility is approved to re-open. Per person in charge, three pest control treatments were conducted since 11/26/19 by Pest Assassin Pest Control Company. During re-inspection, no cockroach activity observed to be fully eradicated. Person in charge stated all areas were cleaned and sanitized. Improved pest control exclusion completed. Facility closure sign removed.

This re-inspection was conducted at operator request due to the downgrade of the facility on 11-26-19. At this time, all violations from the previous inspection report have been corrected except for the violations listed above. C placard removed, A placard posted. Correct all remaining violations to prevent illness or injury.

Did you know that effective January 1, 2018, the California Health and Safety Code was amended to make it easier for food facilities to donate food? Please consider donating your excess food product to a local food bank, pantry, or soup kitchen. As a good faith food donor, you are protected from civil and criminal liability if the food product later causes harm to its recipient, unless the injury is a direct result of gross negligence or intentional misconduct in the preparation or handling of the donated food. See Section 171425 of the Civil Code and Sections 114432 to 114434 inclusive of the Health and Safety Code. For more information visit our website at www.rivcoeh.org.

Signature	and a management of the control of t
Rimo Valindano	Beating Comis
Rocio Valenciano	Beatriz Cornejo
Person in Charge	Environmental Health Specialist
12/02/2019	12/02/2019

V 1.21 DAV88QTKU 12/2/2019 6:20 PM Page 3 of 3

REASONS FOR IMMEDIATE CLOSURE OF A FOOD FACILITY

Per California Health and Safety Code Section 114409 (a):

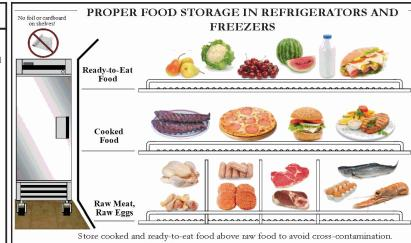
"If any imminent health hazard is found, unless the hazard is immediately corrected, an enforcement officer may temporarily suspend the permit and order the food facility immediately closed."

A food facility may be closed for any of the following reasons:

- · Overflowing sewage (inside or outside the facility)
- · No potable water
- · No hot water
- No electricity
- · Rodent or insect infestation
- · Any other conditions at the facility that may create an imminent public health risk

In addition to the reasons above, Per California Heath and Safety Code Section 114411:

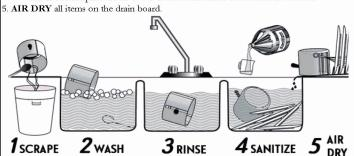
"The enforcement agency may, after providing opportunity for a hearing, modify, suspend, or revoke a permit for serious or repeated violations of any requirement of this part or for interference in the performance of the duty of the enforcement officer.3



Keep all food covered to prevent contamination

MANUAL SANITIZING OF EQUIPMENT AND UTENSILS USING A THREE COMPARTMENT SINK

- 1. SCRAPE, clean, or soak items as necessary before washing.
- 2. WASH items in detergent and hot water of at least 100°F in the first sink.
- RINSE items in clear water in the second sink.
- 4. SANITIZE by submerging each item in a sanitizing solution in the third sink. Use one of the following sanitizing methods:
 - 100ppm of a chlorine based sanitizer for a minimum of 30 seconds in the solution
 - · 200ppm of a quaternary ammonium based sanitizer for a minimum of 60 seconds
 - · 25ppm of an iodine based sanitizer for a minimum of 60 seconds in the solution
 - Water at a temperature of 171°F for a minimum of 30 seconds in solution



PROPER COOLING OF FOOD IN YOUR FACILITY

Potentially hazardous foods should always be rapodly cooled.

TIME IS THE KEY FACTOR IN PROPER COOLING

- Foods must cool from 135°F to 70°F in 2 hours or less
- Foods must cool from 70°F to 41°F in 4 hours or less

Use one of the following methods to cool food properly:

- Break large foods down into smaller portions and place in shallow pans no more than 4 inches deep. Metal pans cool better than glass or plastic pans.
- Add ice as an ingredient to replace water used in the recipe.
- Place foods within an ice bath and frequently stir the foods to speed the cooling process
- Loosely cover foods so that heat and steam can escape during cooling.
- Arrange containers within a refrigeration unit so that air can flow properly around
- Use special equipment like chill paddles or blast chillers to rapidly bring down food temperature

Use an accurate thermometer to verify the food is being cooled within proper timeframes



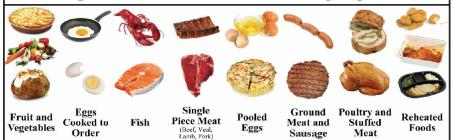
PROPER FOOD THAWING METHODS

- Under refrigeration
- In a microwave oven on "defrost" Submerged under cold running water in an approved
 - preparation sink for no longer than 2 hours As part of the cooking process



INTERNAL COOKING TEMPERATURES

Use a probe thermometer to take internal cooking temperatures



Food temperature cannot be felt - use your probe thermometer!

155°F

for 15 seconds

145°F

for 15 seconds



FOR QUESTIONS OR COMMENTS CONTACT YOUR LOCAL AREA OFFICE

165°F

BLYTHE

145°F

260 N Broadway Blythe, CA 92225 Phone 760-921-5090 Fax 760-921-5085

CORONA 2275 S Main St #204 Corona, CA 92882 Phone 951-273-9140

Fax 951-520-8319

145°F

for 15 seconds

HEMET 800 S Sanderson Ave #200 Hemet, CA 92545 Phone 951-766-2824 Fax 951-766-7874

INDIO

155°F

47-950 Arabia St #A Indio, CA 92201 Phone 760-863-8287 Fax 760-863-8303

MURRIETA

165°F

30135 Technology Dr #250 Murrieta, CA 92563 Phone 951-461-0284 Fax 951-461-0245

PALM SPRINGS

554 S Paseo Dorotea Palm Springs, CA 92264 Phone 760-320-1048 Fax 760-320-1470

RIVERSIDE

4065 County Circle Dr #104 Riverside, CA 92503 Phone 951-358-5172 Fax 951-358-5017

DES-31 (REV 10/18)

135°F