

### **County of Riverside** DEPARTMENT OF ENVIRONMENTAL HEALTH

#### www.rivcoeh.org

#### FOOD ESTABLISHMENT INSPECTION FORM

FACILITY NAME Denny's Restaurant						DATE TIME IN 10/19/2021 10:30 AM		12:15 PM			
						CILITY DESCRIPTION Of Applicable					
PERMIT HOLDER						EMAIL					
Mohammad Kabir						nasehi53@gr	nail.com		Major Vi	olations	0
PERMIT#	EXPIRATION DATE	SERVICE	REINSPECTION DATE	FACILITY PHONE #	PE	DISTRICT	INSPECTOR NAME				
PR0042450	05/31/2023	Routine inspection	2/19/2022	(951)676-5886	3621	0046	Kristen Burnham		Points De	ducted	4

The conditions listed below correspond to violations of the California Health and Safety Code and/or Riverside County Ordinances and must be corrected as indicated by the enforcement officer. The Department of Environmental Health appreciates your cooperation.

Failure to correct listed violation(s) prior to the designated compliance date may necessitate an additional reinspection at a charge determined by Riverside County Ordinance 640.

Major / Minor Violations: Major Violations are those that pose an imminent risk to public health and warrant immediate closure of the food facility or immediate correction. Minor Violations are those violations that do not pose an imminent public health risk, but do warrant correction. GRADE REPRESENTS THE FOLLOWING RANGES: A = 100-90 Passed inspection / meets minimum health standards. B = 89-80 Did not pass inspection / does not meet minimum health standards. C = 79-0 Failed inspection / conditions exist which may pose a potential or actual threat to public health and safety. The facility is required to display a grade card in a conspicuous place selected by the Enforcement Officer. The grade card shall not be concealed and can only be removed or relocated by the Enforcement Officer per County Ordinance 492 / County Code Section 8.40.020



In = In compliance

COS = Corrected on-site

N/O = Not observed

N/A = Not applicable

OUT = Out of compliance

$\circ$			• • • • • • • • • • • • • • • • • • • •			
			DEMONSTRATION OF KNOWLEDGE	cos	MAJ	OUT
(h)		N/A	1. Food safety certification			2
			Abdi Nasehi, ServSafe, 2-5-24			
			EMPLOYEE HEALTH AND HYGIENIC PRACTICES			
ln			2. Communicable disease; reporting, restrictions and exclusions		4	
(ln)	N/O		3. No persistent discharge from eyes, nose, and mouth			2
(E)	N/O		4. Proper eating, tasting, drinking or tobacco use			2
			PREVENTING CONTAMINATION BY HANDS			
ln	N/O		5. Hands clean and properly washed; gloves used properly		4	2
(E)			6. Adequate handwashing facilities supplied and accessible			2
			TIME AND TEMPERATURE RELATIONSHIPS			
(E)	N/O	N/A	7. Proper hot and cold holding temperatures		4	2
ln	N/O	(N/A	8. Time as a public health control; procedures and records		4	2
ln	N/O	N/A	9. Proper cooling methods		4	2
In	N/O	N/A	10. Proper cooking time and temperature		4	2
ln	N/O	N/A	11. Proper reheating procedures for hot holding		4	
			PROTECTION FROM CONTAMINATION			
ln	N/O	N/A	12. Returned and re-service of food			2
ln			13. Food: unadulterated, no spoilage, no contamination		4	2
ln	N/O	N/A	14. Food contact surfaces: clean and sanitized		4	2
			50 ppm chlorine / mechanical dw			

			FOOD FROM APPROVED SOURCES	cos	MAJ	OUT
ln			15. Food obtained from approved sources		4	2
ln	N/O	N/A	16. Compliance with shell stock tags, condition, display			2
In	N/O	N/A	17. Compliance with Gulf Oyster regulations			2
			CONFORMANCE WITH APPROVED PROCEDURES			
In		N/A	18. Compliance with variance, specialized process, and HACCP			2
			plan  CONSUMER ADVISORY			
In		N/A	Written disclosure and reminder statements provided for raw or undercooked foods			1
			SCHOOL AND HEALTHCARE PROHIBITED FOODS			
ln		(N/A	20. Licensed health care facilities / public and private schools; prohibited foods not offered		4	2
			WATER / HOT WATER			
(h)			21. Hot and cold water available		4	2
			Water Temperature 142 *F at 3- comp°F			
			LIQUID WASTE DISPOSAL			
(ln)			22. Sewage and wastewater properly disposed		4	2
			VERMIN			
ln			23. No rodents, insects, birds, or animals		4	2
l		N/A	24. Vermin proofing, air curtains, self-closing doors			1

SUPERVISION / PERSONAL CLEANLINESS	OUT		
25. Person in charge present and performs duties, demostration of knowledge	2		
26. Personal cleanliness and hair restraints			
GENERAL FOOD SAFETY REQUIREMENTS			
27. Approved thawing methods, frozen food storage	1		
28. Food separated and protected from contamination	2		
29. Washing fruits and vegetables			
30. Toxic substances properly identified, stored, used			
FOOD STORAGE / DISPLAY / SERVICE			
31. Adequate food storage; food storage containers identified	1		
32. Consumer self-service	1		
33. Food properly labeled; honestly presented; menu labeling	1		

EQUIPMENT / UTENSILS / LINENS	OUT		
34. Utensils and equipment approved, good repair	<u>G</u>		
35. Warewashing: installed, maintained, proper use, test materials			
36. Equipment / utensils: installed, clean, adequate capacity			
37. Equipment, utensils, and linens: storage and use	1		
38. Adequate ventilation and lighting; designated areas, use	1		
39. Thermometers provided and accurate			
40. Wiping cloths: properly used and stored	1		
PHYSICAL FACILITIES			
41. Plumbing: properly installed, good repair	1		
42. Refuse properly disposed; facilities maintained			
43. Toilet facilities: properly constructed, supplied, cleaned			
44. Premises; personal item storage and cleaning item storage	1		

PERMANENT FOOD FACILITIES	OUT			
45. Floors, walls, ceilings: good repair / fully enclosed	1			
46. Floors, walls, and ceilings: clean				
47. No unapproved private homes / living or sleeping quarters	1			
SIGNS / REQUIREMENTS				
48. Last inspection report available				
49. Food Handler certifications available, current, and complete				
50. Grade card and signs posted, visible				
COMPLIANCE AND ENFORCEMENT				
51. Plans approved / submitted				
52. Permit available / current				
53. Permit suspended / revoked				
54. Voluntary condemnation				
55. Impound				

DATVDCBWB 11/1/2022 V 1.23 Page 1 of 3



## County of Riverside DEPARTMENT OF ENVIRONMENTAL HEALTH

www.rivcoeh.org

#### FOOD ESTABLISHMENT INSPECTION FORM

FACILITY NAME	DATE	PERMIT#
Denny's Restaurant	10/19/2021	PR0042450

#### 27. APPROVED THAWING METHODS USED, FROZEN FOOD STORAGE



#### **Inspector Comments:**



--A container of frozen raw steaks in water was observed on the prep sink drain board. This container was moved to the prep sink basin so cold running water could flow over the product. A bit later the steaks were moved to the walk-in refrigerator to complete thawing. Ensure that cold running water is used on foods when they are thawing at the prep sink. Items must be submerged (such as in a container) with the cold water flowing over.

Violation Description: Food shall be thawed in an approved manner: under refrigeration, completely submerged under cool running water of sufficient velocity to flush loose particles, in microwave oven, during the cooking process. (114018, 114020)

#### 34. UTENSILS AND EQUIPMENT APPROVED, GOOD REPAIR

**POINTS** 

#### **Inspector Comments:**



- --Remove the spatulas with scorched, heat damaged handles
- --The spring on the small butter scoop (located in dip well) has started to rust. Replace the scoop if the rust cannot be fully removed through cleaning.
- --Replace the damaged gaskets on the cookline freezer drawers (located under the fryers).

Violation Description: All utensils and equipment shall be approved and in good repair. (114130, 114130.1-114130.6, 114132, 114133, 114137, 114177, 114177, 114257)

#### 36. EQUIPMENT / UTENSILS PROPERLY INSTALLED, CLEAN; ADEQUATE CAPACITY

**POINTS** 

#### Inspector Comments:



The following require further cleaning:

- --evaporative coils on ice cream freezer (heavy dust present)
- --walk-in refrigerator fan covers
- --shelf above the prep sink
- --top edges of the dishwasher lift-up doors (minor residue accumulated)
- --aerator filter on the hand sink faucet by the dry storage room (clean or remove filter to improve water flow)
- --handle on the single door freezer by the ice maker
- --ice scoop holder on the ice maker
- --ice bucket

Violation Description: All utensils and equipment shall be clean and installed in an approved manner. Equipment type and quantity shall be adequate for the operation.(114115, 114130.3, 114139, 114153, 114163, 114165, 114167, 114169, 114175, 114180, 114182, 114257)

#### 46. FLOORS, WALLS, AND CEILINGS: CLEAN



#### Inspector Comments:



- --The floors in the dry storage room require further cleaning beneath the shelving units and along the walls.
- --Remove the ice build-up from the walk-in freezer floor. Repair the unit as needed to prevent further development of ice on the flooring.
- -- The floor below and behind the ice maker requires further cleaning.

Violation Description: Floors, walls, and ceilings shall be maintained clean. (114257, 114268.1)

#### **Overall Inspection Comments**

No summary comments have been made for this inspection.

V 1.23 DATVDCBWB 11/1/2022 1:29 PM Page 2 of 3



# County of Riverside DEPARTMENT OF ENVIRONMENTAL HEALTH

www.rivcoeh.org

#### FOOD ESTABLISHMENT INSPECTION FORM

FACILITY NAME		PERMIT#
Denny's Restaurant	10/19/2021	PR0042450

**Did you know** that effective January 1, 2018, the California Health and Safety Code was amended to make it easier for food facilities to donate food? Please consider donating your excess food product to a local food bank, pantry, or soup kitchen. As a good faith food donor, you are protected from civil and criminal liability if the food product later causes harm to its recipient, unless the injury is a direct result of gross negligence or intentional misconduct in the preparation or handling of the donated food. See Section 171425 of the Civil Code and Sections 114432 to 114434 inclusive of the Health and Safety Code. For more information visit our website at www.rivcoeh.org.

Signature	
Signature not captured due to COVID 19 pandemic.	KBuhn
GM: Abdi Nasehi Person in Charge	Kristen Burnham Environmental Health Specialist
10/19/2021	10/19/2021

V 1.23 DATVDCBWB 11/1/2022 1:29 PM Page 3 of 3

#### REASONS FOR IMMEDIATE CLOSURE OF A FOOD FACILITY

Per California Health and Safety Code Section 114409 (a):

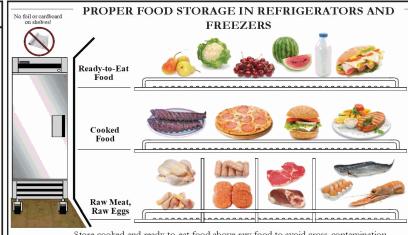
"If any imminent health hazard is found, unless the hazard is immediately corrected, an enforcement officer may temporarily suspend the permit and order the food facility immediately closed."

A food facility may be closed for any of the following reasons:

- · Overflowing sewage (inside or outside the facility)
- · No potable water
- · No hot water
- · No electricity
- · Rodent or insect infestation
- Any other conditions at the facility that may create an imminent public health risk

In addition to the reasons above, Per California Heath and Safety Code Section 114411:

"The enforcement agency may, after providing opportunity for a hearing, modify, suspend, or revoke a permit for serious or repeated violations of any requirement of this part or for interference in the performance of the duty of the enforcement officer."



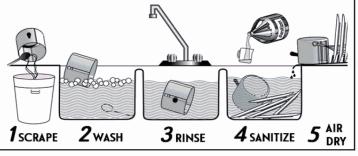
Store cooked and ready-to-eat food above raw food to avoid cross-contamination.

Keep all food covered to prevent contamination

### MANUAL SANITIZING OF EQUIPMENT AND UTENSILS USING A THREE COMPARTMENT SINK

- 1. SCRAPE, clean, or soak items as necessary before washing.
- 2. WASH items in detergent and hot water of at least 100°F in the first sink.
- 3. RINSE items in clear water in the second sink
- 4. SANITIZE by submerging each item in a sanitizing solution in the third sink. Use one of the following sanitizing methods:
  - $\bullet$  100ppm of a chlorine based sanitizer for a minimum of 30 seconds in the solution
  - 200ppm of a quaternary ammonium based sanitizer for a minimum of 60 seconds in the solution
  - $\bullet$  25ppm of an iodine based sanitizer for a minimum of 60 seconds in the solution
  - Water at a temperature of 171°F for a minimum of 30 seconds in solution

#### 5. AIR DRY all items on the drain board.



#### PROPER COOLING OF FOOD IN YOUR FACILITY

Potentially hazardous foods should always be rapodly cooled.

#### TIME IS THE KEY FACTOR IN PROPER COOLING

- Foods must cool from 135°F to 70°F in 2 hours or less
- Foods must cool from 70°F to 41°F in 4 hours or less

Use one of the following methods to cool food properly:

- Break large foods down into smaller portions and place in shallow pans no more than 4 inches deep. Metal pans cool better than glass or plastic pans.
- Add ice as an ingredient to replace water used in the recipe.
- Place foods within an ice bath and frequently stir the foods to speed the cooling process.
- · Loosely cover foods so that heat and steam can escape during cooling.
- Arrange containers within a refrigeration unit so that air can flow properly around containers.
- Use special equipment like chill paddles or blast chillers to rapidly bring down food temperature.

Use an accurate thermometer to verify the food is being cooled within proper timeframes

#### PROPER FOOD THAWING METHODS

- Under refrigeration
- 2. In a microwave oven on "defrost"
  - Submerged under cold running water in an approved preparation sink for no longer than 2 hours
  - As part of the cooking process




#### INTERNAL COOKING TEMPERATURES

Use a probe thermometer to take internal cooking temperatures



Food temperature cannot be felt - use your probe thermometer!



#### FOR QUESTIONS OR COMMENTS CONTACT YOUR LOCAL AREA OFFICE

BLYTHE 60 N Broadw

260 N Broadway Blythe, CA 92225 Phone 760-921-5090 Fax 760-921-5085 CORONA 2275 S Main St #204 Corona, CA 92882 Phone 951-273-9140 Fax 951-520-8319 HEMET 800 S Sanderson Ave #200 Hemet, CA 92545 Phone 951-766-2824

Fax 951-766-7874

INDIO 47-950 Arabia St #A Indio, CA 92201 Phone 760-863-8287 Fax 760-863-8303 MURRIETA 30135 Technology Dr #250 Murrieta, CA 92563 Phone 951-461-0284 Fax 951-461-0245 PALM SPRINGS 554 S Paseo Dorotea Palm Springs, CA 92264 Phone 760-320-1048 Fax 760-320-1470 RIVERSIDE 4065 County Circle Dr #104 Riverside, CA 92503 Phone 951-358-5172 Fax 951-358-5017

DES-31 (REV 10/18)