

## **County of Riverside** DEPARTMENT OF ENVIRONMENTAL HEALTH

## www.rivcoeh.org

### FOOD ESTABLISHMENT INSPECTION FORM

FACILITY NAME WinCo Foods	#71						8/29/2019	TIME IN 2:25 PM		TIME OUT 3:25 PM	
				acility description Not Applicable							
PERMIT HOLDER			EMAIL								
Winco Foods I	LC					Not Specifie	d		Major Vi	olations	0
PERMIT #	EXPIRATION DATE	SERVICE	REINSPECTION DATE	FACILITY PHONE #	PE	DISTRICT	INSPECTOR NAME				
PR0050752	10/31/2019	Routine inspection	Next Routine	(208)377-0110	2612	0016	Cristina Irwin		Points De	ducted	4

The conditions listed below correspond to violations of the California Health and Safety Code and/or Riverside County Ordinances and must be corrected as indicated by the enforcement officer. The Department of Environmental Health appreciates your cooperation.

Failure to correct listed violation(s) prior to the designated compliance date may necessitate an additional reinspection at a charge determined by Riverside County Ordinance 640.

Major / Minor Violations: Major Violations are those that pose an imminent risk to public health and warrant immediate closure of the food facility or immediate correction. Minor Violations are those violations that do not pose an imminent public health risk, but do warrant correction. GRADE REPRESENTS THE FOLLOWING RANGES: A = 100-90 Passed inspection / meets minimum health standards. B = 89-80 Did not pass inspection / does not meet minimum health standards. C = 79-0 Failed inspection / conditions exist which may pose a potential or actual threat to public health and safety. The facility is required to display a grade card in a conspicuous place selected by the Enforcement Officer. The grade card shall not be concealed and can only be removed or relocated by the Enforcement Officer per County Ordinance 492 / County Code Section 8.40.020



In = In compliance

COS = Corrected on-site

N/O = Not observed

N/A = Not applicable

OUT = Out of compliance

$\circ$			• • • • • • • • • • • • • • • • • • • •			
			DEMONSTRATION OF KNOWLEDGE	cos	MAJ	OUT
(h)		N/A	1. Food safety certification			2
			Andrew J. Flasck Prometric			
			EMPLOYEE HEALTH AND HYGIENIC PRACTICES			
ln			2. Communicable disease; reporting, restrictions and exclusions		4	
ln	N/O		3. No persistent discharge from eyes, nose, and mouth			2
ln	N/O		4. Proper eating, tasting, drinking or tobacco use			2
			PREVENTING CONTAMINATION BY HANDS			
ln	N/O		5. Hands clean and properly washed; gloves used properly		4	2
ln			6. Adequate handwashing facilities supplied and accessible			2
			TIME AND TEMPERATURE RELATIONSHIPS			
ln	N/O	N/A	7. Proper hot and cold holding temperatures		4	2
ln	N/O	N/A	8. Time as a public health control; procedures and records		4	2
(In)	N/O	N/A	9. Proper cooling methods		4	2
ln	N/O	N/A	10. Proper cooking time and temperature		4	2
(E)	N/O	N/A	11. Proper reheating procedures for hot holding		4	
			PROTECTION FROM CONTAMINATION			
(E)	N/O	N/A	12. Returned and re-service of food			2
ln			13. Food: unadulterated, no spoilage, no contamination		4	2
ln	N/O	N/A	14. Food contact surfaces: clean and sanitized		4	2
			Quat 200 ppm / Not set up			

			FOOD FROM APPROVED SOURCES	cos	MAJ	OUT
ln			15. Food obtained from approved sources		4	2
ln	N/O	N/A	16. Compliance with shell stock tags, condition, display			2
(h)	N/O	N/A	17. Compliance with Gulf Oyster regulations			2
			CONFORMANCE WITH APPROVED PROCEDURES			
In		N/A	18. Compliance with variance, specialized process, and HACCP			2
			plan CONSUMER ADVISORY			
ln		N/A	19. Written disclosure and reminder statements provided for raw or			1
			undercooked foods			
			SCHOOL AND HEALTHCARE PROHIBITED FOODS			
ln		N/A	20. Licensed health care facilities / public and private schools; prohibited foods not offered		4	2
			WATER / HOT WATER			
ln			21. Hot and cold water available	+	4	2
			Water Temperature °F			
			LIQUID WASTE DISPOSAL			
(ln)			22. Sewage and wastewater properly disposed		4	2
			VERMIN			
(ln)			23. No rodents, insects, birds, or animals		4	2
<u>(h)</u>		N/A	24. Vermin proofing, air curtains, self-closing doors			1

SUPERVISION / PERSONAL CLEANLINESS	OUT		
25. Person in charge present and performs duties, demostration of knowledge	2		
26. Personal cleanliness and hair restraints			
GENERAL FOOD SAFETY REQUIREMENTS			
27. Approved thawing methods, frozen food storage	0		
28. Food separated and protected from contamination	2		
29. Washing fruits and vegetables	1		
30. Toxic substances properly identified, stored, used	1		
FOOD STORAGE / DISPLAY / SERVICE			
31. Adequate food storage; food storage containers identified	0		
32. Consumer self-service	1		
33. Food properly labeled; honestly presented; menu labeling	1		

EQUIPMENT / UTENSILS / LINENS	OUT		
34. Utensils and equipment approved, good repair			
35. Warewashing: installed, maintained, proper use, test materials			
36. Equipment / utensils: installed, clean, adequate capacity	1		
37. Equipment, utensils, and linens: storage and use	1		
38. Adequate ventilation and lighting; designated areas, use	1		
39. Thermometers provided and accurate			
40. Wiping cloths: properly used and stored			
PHYSICAL FACILITIES			
41. Plumbing: properly installed, good repair	1		
42. Refuse properly disposed; facilities maintained			
43. Toilet facilities: properly constructed, supplied, cleaned	1		
44. Premises; personal item storage and cleaning item storage	1		

PERMANENT FOOD FACILITIES	OUT		
45. Floors, walls, ceilings: good repair / fully enclosed	1		
46. Floors, walls, and ceilings: clean	1		
47. No unapproved private homes / living or sleeping quarters	1		
SIGNS / REQUIREMENTS			
48. Last inspection report available			
49. Food Handler certifications available, current, and complete	1		
50. Grade card and signs posted, visible			
COMPLIANCE AND ENFORCEMENT			
51. Plans approved / submitted			
52. Permit available / current			
53. Permit suspended / revoked			
54. Voluntary condemnation			
55. Impound			

DAT6D8TNX 8/30/2019 V 1.21 Page 1 of 3



## County of Riverside DEPARTMENT OF ENVIRONMENTAL HEALTH

www.rivcoeh.org

### FOOD ESTABLISHMENT INSPECTION FORM

FACILITY NAME	DATE	PERMIT #
WinCo Foods #71	8/29/2019	PR0050752

## 21. HOT AND COLD WATER AVAILABLE

**POINTS** 

#### Inspector Comments:

- -Provide hot water at a minimum of 120°F at all times.
- -Ensure mixing valves are closed and hot water measures 120 F at the 3 comp sink at all times.

Observed hot water measured 114 F at 3 comp sink (beginning of the inspection). Hot water was restored to 120 F by the end of the inspection by turning off the mixing valves.

**Violation Description:** An adequate, protected, pressurized, potable supply of hot water and cold water shall be provided at all times. Hot water of at least 120°F must be provided for facilities with unpackaged food or packaged potentially hazardous food. Handwashing facilities shall be equipped to provide warm water for at least 15 seconds. (113953(c), 114189, 114192 (a,d), 114192.1, 114195)

## 27. APPROVED THAWING METHODS USED, FROZEN FOOD STORAGE

**POINTS** 

#### Inspector Comments:

1

-Food shall be thawed by one of the following methods: under refrigeration; completely submerged under cool running water of sufficient velocity to flush loose particles; in microwave oven; during the cooking process.

-Ensure water is running when thawing fish inside the food prep sink.

Observed fish thawing inside the food prep sink with the water off.

Violation Description: Food shall be thawed in an approved manner: under refrigeration, completely submerged under cool running water of sufficient velocity to flush loose particles, in microwave oven, during the cooking process. (114018, 114020)

## 31. ADEQUATE FOOD STORAGE; FOOD STORAGE CONTAINERS IDENTIFIED

**POINTS** 

#### **Inspector Comments:**



-Food containers shall be labeled as to the contents.

-Properly label food containers with contents.

Observed food container of seasoning (between chili/ lime and lemon pepper seasonings) missing label at the Seafood Department.

Violation Description: Food shall be stored in approved containers and labeled as to contents. Food shall be stored at least 6" above the floor on approved shelving. (114047, 114049, 114051, 114053, 114055, 114067(h), 114069(b))

V 1.21 DAT6D8TNX 8/30/2019 3:31 am Page 2 of 3



# County of Riverside DEPARTMENT OF ENVIRONMENTAL HEALTH

## www.rivcoeh.org

### FOOD ESTABLISHMENT INSPECTION FORM

FACILITY NAME	DATE	PERMIT#
W. C. E. 1 1/21		
WinCo Foods #/1	8/29/2019	PR0050752

## **Overall Inspection Comments**

Market

**Did you know** that effective January 1, 2018, the California Health and Safety Code was amended to make it easier for food facilities to donate food? Please consider donating your excess food product to a local food bank, pantry, or soup kitchen. As a good faith food donor, you are protected from civil and criminal liability if the food product later causes harm to its recipient, unless the injury is a direct result of gross negligence or intentional misconduct in the preparation or handling of the donated food. See Section 171425 of the Civil Code and Sections 114432 to 114434 inclusive of the Health and Safety Code. For more information visit our website at www.rivcoeh.org.

Signature	
Jolf Man	at In
Johnny Vasquez	Cristina Irwin
Person in Charge	Environmental Health Specialist

V 1.21 DAT6D8TNX 8/30/2019 3:31 am Page 3 of 3

### REASONS FOR IMMEDIATE CLOSURE OF A FOOD FACILITY

Per California Health and Safety Code Section 114409 (a):

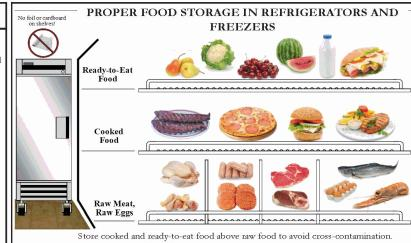
"If any imminent health hazard is found, unless the hazard is immediately corrected, an enforcement officer may temporarily suspend the permit and order the food facility immediately closed."

A food facility may be closed for any of the following reasons:

- · Overflowing sewage (inside or outside the facility)
- · No potable water
- · No hot water
- No electricity
- · Rodent or insect infestation
- · Any other conditions at the facility that may create an imminent public health risk

In addition to the reasons above, Per California Heath and Safety Code Section 114411:

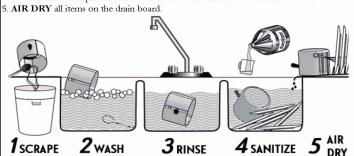
"The enforcement agency may, after providing opportunity for a hearing, modify, suspend, or revoke a permit for serious or repeated violations of any requirement of this part or for interference in the performance of the duty of the enforcement officer.3



Keep all food covered to prevent contamination

#### MANUAL SANITIZING OF EQUIPMENT AND UTENSILS USING A THREE COMPARTMENT SINK

- 1. SCRAPE, clean, or soak items as necessary before washing.
- 2. WASH items in detergent and hot water of at least 100°F in the first sink.
- RINSE items in clear water in the second sink.
- 4. SANITIZE by submerging each item in a sanitizing solution in the third sink. Use one of the following sanitizing methods:
  - 100ppm of a chlorine based sanitizer for a minimum of 30 seconds in the solution
  - · 200ppm of a quaternary ammonium based sanitizer for a minimum of 60 seconds
  - · 25ppm of an iodine based sanitizer for a minimum of 60 seconds in the solution
  - Water at a temperature of 171°F for a minimum of 30 seconds in solution



### PROPER COOLING OF FOOD IN YOUR FACILITY

Potentially hazardous foods should always be rapodly cooled.

#### TIME IS THE KEY FACTOR IN PROPER COOLING

- Foods must cool from 135°F to 70°F in 2 hours or less
- Foods must cool from 70°F to 41°F in 4 hours or less

Use one of the following methods to cool food properly:

- Break large foods down into smaller portions and place in shallow pans no more than 4 inches deep. Metal pans cool better than glass or plastic pans.
- Add ice as an ingredient to replace water used in the recipe.
- Place foods within an ice bath and frequently stir the foods to speed the cooling process
- Loosely cover foods so that heat and steam can escape during cooling.
- Arrange containers within a refrigeration unit so that air can flow properly around
- Use special equipment like chill paddles or blast chillers to rapidly bring down food temperature

Use an accurate thermometer to verify the food is being cooled within proper timeframes



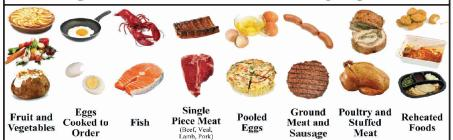
#### PROPER FOOD THAWING METHODS

- Under refrigeration
- In a microwave oven on "defrost" Submerged under cold running water in an approved
  - preparation sink for no longer than 2 hours As part of the cooking process



#### INTERNAL COOKING TEMPERATURES

Use a probe thermometer to take internal cooking temperatures



Food temperature cannot be felt - use your probe thermometer!

155°F

for 15 seconds

145°F

for 15 seconds



#### FOR QUESTIONS OR COMMENTS CONTACT YOUR LOCAL AREA OFFICE

165°F

BLYTHE

145°F

260 N Broadway Blythe, CA 92225 Phone 760-921-5090 Fax 760-921-5085

CORONA 2275 S Main St #204 Corona, CA 92882 Phone 951-273-9140

Fax 951-520-8319

145°F

for 15 seconds

HEMET 800 S Sanderson Ave #200 Hemet, CA 92545 Phone 951-766-2824 Fax 951-766-7874

INDIO

155°F

47-950 Arabia St #A Indio, CA 92201 Phone 760-863-8287 Fax 760-863-8303

MURRIETA

165°F

30135 Technology Dr #250 Murrieta, CA 92563 Phone 951-461-0284 Fax 951-461-0245

PALM SPRINGS

554 S Paseo Dorotea Palm Springs, CA 92264 Phone 760-320-1048 Fax 760-320-1470

#### RIVERSIDE

4065 County Circle Dr #104 Riverside, CA 92503 Phone 951-358-5172 Fax 951-358-5017

DES-31 (REV 10/18)

135°F