

www.rivcoeh.org

FOOD ESTABLISHMENT INSPECTION FORM

FACILITY NAME El Arco de Michoacan						DATE 11/18/2019		3:00 PM			
				FACILITY DESCRIPTION Not Applicable							
PERMIT HOLDER					EMAIL						
El Arco de Michoacan						Not Specifie	d		Major Vi	olations	1
PERMIT #	EXPIRATION DATE	SERVICE	REINSPECTION DATE	FACILITY PHONE #	PE	DISTRICT	INSPECTOR NAME				
PR0068182	08/31/2020	Routine inspection	Next Routine	(630)819-9364	2620	0001	Jose Chavez		Points De	ducted	17

The conditions listed below correspond to violations of the California Health and Safety Code and/or Riverside County Ordinances and must be corrected as indicated by the enforcement officer. The Department of Environmental Health appreciates your cooperation.

Failure to correct listed violation(s) prior to the designated compliance date may necessitate an additional reinspection at a charge determined by Riverside County Ordinance 640.

Major / Minor Violations: Major Violations are those that pose an imminent risk to public health and warrant immediate closure of the food facility or immediate correction. Minor Violations are those violations that do not pose an imminent public health risk, but do warrant correction.

GRADE REPRESENTS THE FOLLOWING RANGES: A = 100-90 Passed inspection / meets minimum health standards. B = 89-80 Did not pass inspection / does not meet minimum health standards. C = 79-0 Failed inspection / conditions exist which may pose a potential or actual threat to public health and safety. The facility is required to display a grade card in a conspicuous place selected by the Enforcement Officer. The grade card shall not be concealed and can only be removed or relocated by the Enforcement Officer per County Ordinance 492 / County Code Section 8.40.020



SCORE O

OUT = Out of compliance

			, ,	,		
)	In = In	comp	oliance + COS = Corrected on-site	0	N/O	= Not
			DEMONSTRATION OF KNOWLEDGE	cos	MAJ	OUT
)		N/A	1. Food safety certification			2
				•		
			EMPLOYEE HEALTH AND HYGIENIC PRACTICES			
<u>)</u>			2. Communicable disease; reporting, restrictions and exclusions		4	
n	N/O		3. No persistent discharge from eyes, nose, and mouth			2
n	N/O		4. Proper eating, tasting, drinking or tobacco use			2
			PREVENTING CONTAMINATION BY HANDS			
n	N/O		5. Hands clean and properly washed; gloves used properly		4	2
n			6. Adequate handwashing facilities supplied and accessible			2
			TIME AND TEMPERATURE RELATIONSHIPS			
n	N/O	N/A	7. Proper hot and cold holding temperatures		4	2
n	N/O	N/A	8. Time as a public health control; procedures and records		4	2
n	N/O	N/A	9. Proper cooling methods		4	2
n	N/O	N/A	10. Proper cooking time and temperature		4	2
n	N/O	N/A	11. Proper reheating procedures for hot holding		4	
			PROTECTION FROM CONTAMINATION			
n	N/O	N/A	12. Returned and re-service of food			2
ŋ			13. Food: unadulterated, no spoilage, no contamination		4	2

			FOOD FROM APPROVED SOURCES	cos	MAJ	OUT
ln			15. Food obtained from approved sources		4	2
In	N/O	N/A	16. Compliance with shell stock tags, condition, display			2
In	N/O	N/A	17. Compliance with Gulf Oyster regulations			2
			CONFORMANCE WITH APPROVED PROCEDURES			
In		N/A	18. Compliance with variance, specialized process, and HACCP			2
			plan CONSUMER ADVISORY			
			CONSUMER ADVISORY			
In		(N/A	19. Written disclosure and reminder statements provided for raw or			1
			undercooked foods			
			SCHOOL AND HEALTHCARE PROHIBITED FOODS			
In		N/A	20. Licensed health care facilities / public and private schools; prohibited foods not offered		4	2
			WATER / HOT WATER			
(h)			21. Hot and cold water available		4	2
			Water Temperature °F			
			LIQUID WASTE DISPOSAL			
(h)			22. Sewage and wastewater properly disposed		4	2
			VERMIN			
ln			23. No rodents, insects, birds, or animals		4	2
(In)		N/A	24. Vermin proofing, air curtains, self-closing doors			1

N/A = Not applicable

SUPERVISION / PERSONAL CLEANLINESS	OUT
25. Person in charge present and performs duties, demostration of knowledge	2
26. Personal cleanliness and hair restraints	1
GENERAL FOOD SAFETY REQUIREMENTS	
27. Approved thawing methods, frozen food storage	1
28. Food separated and protected from contamination	2
29. Washing fruits and vegetables	1
30. Toxic substances properly identified, stored, used	1
FOOD STORAGE / DISPLAY / SERVICE	
31. Adequate food storage; food storage containers identified	1
32. Consumer self-service	1
33. Food properly labeled; honestly presented; menu labeling	0

14. Food contact surfaces: clean and sanitized

EQUIPMENT / UTENSILS / LINENS	OUT		
34. Utensils and equipment approved, good repair	1		
35. Warewashing: installed, maintained, proper use, test materials	1		
36. Equipment / utensils: installed, clean, adequate capacity	1		
37. Equipment, utensils, and linens: storage and use	1		
38. Adequate ventilation and lighting; designated areas, use	1		
39. Thermometers provided and accurate			
40. Wiping cloths: properly used and stored			
PHYSICAL FACILITIES			
41. Plumbing: properly installed, good repair	1		
42. Refuse properly disposed; facilities maintained			
43. Toilet facilities: properly constructed, supplied, cleaned	1		
44. Premises; personal item storage and cleaning item storage	0		

PERMANENT FOOD FACILITIES	OUT
45. Floors, walls, ceilings: good repair / fully enclosed	1
46. Floors, walls, and ceilings: clean	1
47. No unapproved private homes / living or sleeping quarters	1
SIGNS / REQUIREMENTS	
48. Last inspection report available	
49. Food Handler certifications available, current, and complete	1
50. Grade card and signs posted, visible	
COMPLIANCE AND ENFORCEMENT	
51. Plans approved / submitted	
52. Permit available / current	
53. Permit suspended / revoked	
54. Voluntary condemnation	
55. Impound	

V 1.21 DAT5IBVJ5 11/19/2019 9:57 am Page 1 of 4



www.rivcoeh.org

FOOD ESTABLISHMENT INSPECTION FORM

FACILITY NAME		PERMIT#
El Arco de Michoacan	11/18/2019	PR0068182

5. HANDS CLEAN & PROPERLY WASHED; GLOVES USED PROPERLY

POINTS

Inspector Comments: Employees are to properly wash hands when gloves are changed. Employee used same gloves to prep food, rinse dirty dishes and prepare sanitizer buckets without washing hands and changing gloves during inspection.

Violation Description: Employees hands and exposed arms shall be kept clean, with fingernails properly trimmed. Employees are required to properly wash their hands: before handling food, equipment, or utensils; as often as necessary during food preparation, to remove soil and contamination; when switching from working with raw to ready-to-eat food; before putting on gloves and working with food; after touching body parts; after using toilet room; or any time when contamination may occur. Employees shall minimize bare hand and arm contact with non-prepackaged food that is in ready-to-eat form. Whenever gloves are worn, they shall be changed or replaced as often as handwashing is required. Approved hand sanitizer can be used in addition to proper handwashing. (113952, 113953.3, 113953.4, 113961, 113968, 113973)

6. ADEQUATE HANDWASHING FACILITIES SUPPLIED & ACCESSIBLE

POINTS

2

Inspector Comments: Discontinue blocking back kitchen hand sink. Maintain accessible at all times. Observed trash can and prep table in front of hand sink during inspection--> Repeated violation

Violation Description: Adequate facilities exclusively for handwashing shall be provided in food preparation areas and within toilet rooms. Handwashing soap, and towels or drying device, shall be provided in dispensers. Handwashing facilities shall be clean, unobstructed, and accessible at all times for employee use. (113953, 113953.1, 113953.2, 114067(f), 114143 (e))

7. PROPER HOT & COLD HOLDING TEMPERATURES

POINTS

2

Inspector Comments: Potentially hazardous foods at salad bars and self-service lines shall be held at or below 45°F or at or above 135°F. Observed champurrado in warmer sitting at 107F. Maintain at or above 135F at all times. --> Food was voluntarily discarded.

Violation Description: Potentially hazardous food shall be held at or below 41#F / 45#F or at or above 135#F. Potentially hazardous food removed from proper holding temperature during preparation must be returned to proper temperature within 2 hours. Potentially hazardous food shall be received at proper temperature without evidence of temperature abuse. (113996, 113998, 114037)

14. FOOD CONTACT SURFACES; CLEAN AND SANITIZED

POINTS

Inspector Comments: Ensure all linens are submerged in sanitizer solution at all times. Also, do not leave soiled linens on counters, place them in sanitizer buckets after every use.

Violation Description: All food contact surfaces of utensils and equipment shall be properly cleaned and sanitized. Food contact surfaces shall be clean to the sight and touch, no accumulation of dust, dirt, food residue, and other debris. (114097, 114099.1, 114099.2, 114099.4, 114099.6, 114099.7, 114101(b-d), 114105, 114109, 114111, 114113, 114115, 114117, 114118, 114123, 114125(b), 114130.2, 114130.5, 114141)

15. FOOD OBTAINED FROM APPROVED SOURCES

POINTS

4

Inspector Comments: Obtain all foods from approved sources and have proof of source at all times. Observed several tamales in facility that, based on what pers n in charge said, were obtained from some lady, at time of inspection. Facility DOES NOT have the means to cook tamales and if obtained from external sources, such sources must be approved.---> All tamales were voluntarily discarded.

Violation Description: All food shall be obtained from an approved source. (113980, 114021(a,b), 114023-114031, 114041)

28. FOOD SEPARATED AND PROTECTED FROM CONTAMINATION

POINTS

Inspector Comments: Food protection:

- -Cover all foods when in refrigerators
- -Do not store any utensils in stagnant water--> Spatula
- -Ensure all dipper wells are running at all times when in use---> Observed off at inspection

Violation Description: All food shall be separated and protected from contamination. (113984, 113986, 114060, 114067(a, d, e), 114069(a, d), 114073, 114077, 114089.1(c), 114143(c))

V 1.21 DAT5IBVJ5 11/19/2019 9:57 am Page 2 of 4



www.rivcoeh.org

FOOD ESTABLISHMENT INSPECTION FORM

FACILITY NAME	DATE	PERMIT#
El Arco de Michoacan	11/18/2019	PR0068182

33. FOOD PROPERLY LABELED AND HONESTLY PRESENTED, MENU LABELING

POINTS

Inspector Comments: Store all foods six inches off the floor at all times. Observed a bucket of tamales on the floor inside walk in refrigerator and a container of peanuts on the floor at storage room

Violation Description: Any food is misbranded if its labeling is false or misleading, if it is offered for sale under the name of another food, or if it is an imitation of another food for which a definition and standard of identity has been established by regulation. All food menu items shall be properly identified and honestly presented. Food establishments with 20 or more locations, conducting similar business, must provide approved menu nutritional labeling information. Infant formula cannot be sold or offered for sale after the "use by" date printed on the package. (114087, 114089, 114089.1(a, b), 114090, 114093.1, 114094, 114094.5)

44. PREMISES; PERSONAL ITEM STORAGE AND CLEANING ITEM STORAGE

POINTS

4

Inspector Comments: Store all personal items in lockers or other approved designated area. Observed personal coffee mug on prep table during inspection

Violation Description: Lockers or another approved area for personal belongings shall be provided. The premises of each food facility shall be kept clean and free of litter and items that are unnecessary to the operation or maintenance of the facility. At least one janitorial sink with hot and cold running water shall be provided. Cleaning supplies and equipment shall be stored separate from food and food-related areas. Mops shall be stored in such a way that allows air-drying. (114123, 114256, 114256.1, 114256.2, 114256.4, 114279, 114281, 114282)

49. FOOD HANDLER CERTIFICATIONS AVAILABLE, CURRENT, COMPLETE

POINTS

1

Inspector Comments: All employees who handle food, utensils, or food equipment shall have a valid Riverside County Food Handler Certificate within one week of commencing work. All food cards were observed expired at time of inspection. Renew all immediately.

Violation Description: County of Riverside Environmental Health Food Handler Certification(s) are available and current for all employees who prepare, store, or serve exposed food. (Riverside County Ordinance 567)

V 1.21 DAT5IBVJ5 11/19/2019 9:57 am Page 3 of 4



www.rivcoeh.org

FOOD ESTABLISHMENT INSPECTION FORM

T1 4 1 3 6' 1	DATE 11 /10 /2010	PERMIT#
El Arco de Michoacan	11/18/2019	PR0068182

Overall Inspection Comments

Facility failed inspection. Score=83-> B

B posted. Do not remove or block.

Prior to reinspection, facility must appear to an office hearing at our Riverside location. Office hearing is scheduled for Tuesday, November 26th, 2019 at 9am.

Did you know that effective January 1, 2018, the California Health and Safety Code was amended to make it easier for food facilities to donate food? Please consider donating your excess food product to a local food bank, pantry, or soup kitchen. As a good faith food donor, you are protected from civil and criminal liability if the food product later causes harm to its recipient, unless the injury is a direct result of gross negligence or intentional misconduct in the preparation or handling of the donated food. See Section 171425 of the Civil Code and Sections 114432 to 114434 inclusive of the Health and Safety Code. For more information visit our website at www.rivcoeh.org.

Signature	
Dulc Marie	
Luis Macias	Jose Chavez

Luis Macias

Person in Charge

11/18/2019

OOSC OHUVCZ

Environmental Health Specialist

11/18/2019

V 1.21 DAT5IBVJ5 11/19/2019 9:57 am Page 4 of 4

REASONS FOR IMMEDIATE CLOSURE OF A FOOD FACILITY

Per California Health and Safety Code Section 114409 (a):

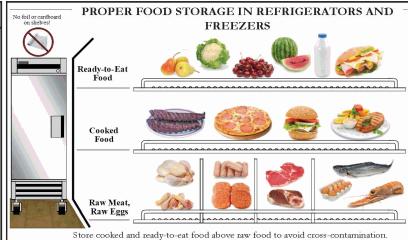
"If any imminent health hazard is found, unless the hazard is immediately corrected, an enforcement officer may temporarily suspend the permit and order the food facility immediately closed."

A food facility may be closed for any of the following reasons:

- · Overflowing sewage (inside or outside the facility)
- · No potable water
- · No hot water
- No electricity
- · Rodent or insect infestation
- · Any other conditions at the facility that may create an imminent public health risk

In addition to the reasons above, Per California Heath and Safety Code Section 114411:

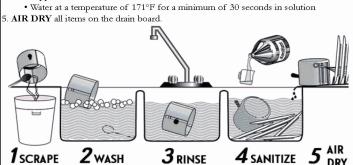
"The enforcement agency may, after providing opportunity for a hearing, modify, suspend, or revoke a permit for serious or repeated violations of any requirement of this part or for interference in the performance of the duty of the enforcement officer.3



Keep all food covered to prevent contamination

MANUAL SANITIZING OF EQUIPMENT AND UTENSILS USING A THREE COMPARTMENT SINK

- 1. SCRAPE, clean, or soak items as necessary before washing.
- 2. WASH items in detergent and hot water of at least 100°F in the first sink.
- RINSE items in clear water in the second sink.
- 4. SANITIZE by submerging each item in a sanitizing solution in the third sink. Use one of the following sanitizing methods:
 - 100ppm of a chlorine based sanitizer for a minimum of 30 seconds in the solution
 - · 200ppm of a quaternary ammonium based sanitizer for a minimum of 60 seconds
 - · 25ppm of an iodine based sanitizer for a minimum of 60 seconds in the solution



PROPER COOLING OF FOOD IN YOUR FACILITY

Potentially hazardous foods should always be rapodly cooled.

TIME IS THE KEY FACTOR IN PROPER COOLING

- Foods must cool from 135°F to 70°F in 2 hours or less
- Foods must cool from 70°F to 41°F in 4 hours or less

Use one of the following methods to cool food properly:

- Break large foods down into smaller portions and place in shallow pans no more than 4 inches deep. Metal pans cool better than glass or plastic pans.
- Add ice as an ingredient to replace water used in the recipe.
- Place foods within an ice bath and frequently stir the foods to speed the cooling process
- Loosely cover foods so that heat and steam can escape during cooling.
- Arrange containers within a refrigeration unit so that air can flow properly around
- Use special equipment like chill paddles or blast chillers to rapidly bring down food temperature

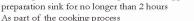
Use an accurate thermometer to verify the food is being cooled within proper timeframes



DRY

PROPER FOOD THAWING METHODS

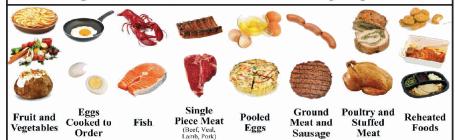
- Under refrigeration
- In a microwave oven on "defrost"
- Submerged under cold running water in an approved preparation sink for no longer than 2 hours





INTERNAL COOKING TEMPERATURES

Use a probe thermometer to take internal cooking temperatures



145°F 135°F 145°F 145°F 155°F 155°F 165°F 165°F for 15 seconds for 15 seconds for 15 seconds Food temperature cannot be felt - use your probe thermometer!



FOR QUESTIONS OR COMMENTS CONTACT YOUR LOCAL AREA OFFICE

BLYTHE

260 N Broadway Blythe, CA 92225 Phone 760-921-5090 Fax 760-921-5085

CORONA 2275 S Main St #204 Corona, CA 92882 Phone 951-273-9140

Fax 951-520-8319

HEMET 800 S Sanderson Ave #200 Hemet, CA 92545 Phone 951-766-2824 Fax 951-766-7874

INDIO

47-950 Arabia St #A Indio, CA 92201 Phone 760-863-8287 Fax 760-863-8303

MURRIETA

30135 Technology Dr #250 Murrieta, CA 92563 Phone 951-461-0284 Fax 951-461-0245

PALM SPRINGS

554 S Paseo Dorotea Palm Springs, CA 92264 Phone 760-320-1048 Fax 760-320-1470

RIVERSIDE

4065 County Circle Dr #104 Riverside, CA 92503 Phone 951-358-5172 Fax 951-358-5017

DES-31 (REV 10/18)