

In N/O N/A

N/O

N/O

N/Q

County of Riverside DEPARTMENT OF ENVIRONMENTAL HEALTH

www.rivcoeh.org

FOOD ESTABLISHMENT INSPECTION FORM

FACILITY NAME Fiesta Pizza						DATE TIME IN 11:25 AM		[TIME OUT 1:15 PM		
					FACILITY DESCRIPTION Not Applicable						
PERMIT HOLDER						EMAIL					
Isaac Hanna					Not Specifie	d		Major Vi	olations	1	
PERMIT#	EXPIRATION DATE	SERVICE	REINSPECTION DATE	FACILITY PHONE #	PE	DISTRICT	INSPECTOR NAME				
PR0061749	05/31/2023	Routine inspection	11/27/2021	(951)353-8007	2620	0003	Emily Piehl		Points De	ducted	15

The conditions listed below correspond to violations of the <u>California Health and Safety Code</u> and/or <u>Riverside County Ordinances</u> and must be corrected as indicated by the enforcement officer. The Department of Environmental Health appreciates your cooperation.

Failure to correct listed violation(s) prior to the designated compliance date may necessitate an additional reinspection at a charge determined by Riverside County Ordinance 640.

Major / Minor Violations: Major Violations are those that pose an imminent risk to public health and warrant immediate closure of the food facility or immediate correction. Minor Violations are those violations that do not pose an imminent public health risk, but do warrant correction.

GRADE REPRESENTS THE FOLLOWING RANGES: A = 100-90 Passed inspection / meets minimum health standards. B = 89-80 Did not pass inspection / does not meet minimum health standards. C = 79-0 Failed inspection / conditions exist which may pose a potential or actual threat to public health and safety. The facility is required to display a grade card in a conspicuous place selected by the Enforcement Officer. The grade card shall not be concealed and can only be removed or relocated by the Enforcement Officer per County Ordinance 492 / County Code Section 8.40.020

4

4 2

2

2

4 2



SCORE 85

OUT = Out of compliance

N/O = Not observed n = In compliance COS = Corrected on-site DEMONSTRATION OF KNOWLEDGE COS MAJ OUT 1. Food safety certification **EMPLOYEE HEALTH AND HYGIENIC PRACTICES** 2. Communicable disease; reporting, restrictions and exclusions N/O 3. No persistent discharge from eyes, nose, and mouth 2 N/O 4. Proper eating, tasting, drinking or tobacco use 2 PREVENTING CONTAMINATION BY HANDS (In) 4 2 N/O 5. Hands clean and properly washed; gloves used properly 6. Adequate handwashing facilities supplied and accessible 2 TIME AND TEMPERATURE RELATIONSHIPS N/O N/A 7. Proper hot and cold holding temperatures 4 2 4 N/O (N/A) 8. Time as a public health control; procedures and records 2 4 ln N/Q N/A 9. Proper cooling methods 2

PROTECTION FROM CONTAMINATION

			FOOD FROM APPROVED SOURCES	cos	MAJ	OUT
(h)			15. Food obtained from approved sources		4	2
In	N/O	N/A	16. Compliance with shell stock tags, condition, display			2
In	N/O	N/A	17. Compliance with Gulf Oyster regulations			2
			CONFORMANCE WITH APPROVED PROCEDURES			
In		(N/A	18. Compliance with variance, specialized process, and HACCP plan			2
			CONSUMER ADVISORY			
In		(N/A	Written disclosure and reminder statements provided for raw or undercooked foods			1
			SCHOOL AND HEALTHCARE PROHIBITED FOODS			
ln		(N/A	20. Licensed health care facilities / public and private schools; prohibited foods not offered		4	2
			WATER / HOT WATER			
(ln)			21. Hot and cold water available		4	2
			Water Temperature 140F°F		•	
			LIQUID WASTE DISPOSAL			
(n)			22. Sewage and wastewater properly disposed		4	2
			VERMIN			
In			23. No rodents, insects, birds, or animals		4	2
ln		N/A	24. Vermin proofing, air curtains, self-closing doors			0

N/A = Not applicable

SUPERVISION / PERSONAL CLEANLINESS	OUT
25. Person in charge present and performs duties, demostration of knowledge	2
26. Personal cleanliness and hair restraints	1
GENERAL FOOD SAFETY REQUIREMENTS	
27. Approved thawing methods, frozen food storage	1
28. Food separated and protected from contamination	2
29. Washing fruits and vegetables	1
30. Toxic substances properly identified, stored, used	1
FOOD STORAGE / DISPLAY / SERVICE	
31. Adequate food storage; food storage containers identified	1
32. Consumer self-service	1
33. Food properly labeled; honestly presented; menu labeling	1
	1 1

10. Proper cooking time and temperature

N/A 11. Proper reheating procedures for hot holding

13. Food: unadulterated, no spoilage, no contamination

14. Food contact surfaces: clean and sanitized

12. Returned and re-service of food

EQUIPMENT / UTENSILS / LINENS	OUT
34. Utensils and equipment approved, good repair	G
35. Warewashing: installed, maintained, proper use, test materials	1
36. Equipment / utensils: installed, clean, adequate capacity	1
37. Equipment, utensils, and linens: storage and use	1
38. Adequate ventilation and lighting; designated areas, use	G
39. Thermometers provided and accurate	1
40. Wiping cloths: properly used and stored	1
PHYSICAL FACILITIES	
41. Plumbing: properly installed, good repair	<u>C</u>
42. Refuse properly disposed; facilities maintained	1
43. Toilet facilities: properly constructed, supplied, cleaned	0
44. Premises; personal item storage and cleaning item storage	0

PERMANENT FOOD FACILITIES	OUT
45. Floors, walls, ceilings: good repair / fully enclosed	0
46. Floors, walls, and ceilings: clean	1
47. No unapproved private homes / living or sleeping quarters	1
SIGNS / REQUIREMENTS	
48. Last inspection report available	
49. Food Handler certifications available, current, and complete	1
50. Grade card and signs posted, visible	
COMPLIANCE AND ENFORCEMENT	
51. Plans approved / submitted	
52. Permit available / current	
53. Permit suspended / revoked	
54. Voluntary condemnation	
55. Impound	

V 1.23 DAQRBVHO2 10/31/2022 11:16 PM Page 1 of 4



County of Riverside DEPARTMENT OF ENVIRONMENTAL HEALTH

www.rivcoeh.org

FOOD ESTABLISHMENT INSPECTION FORM

FACILITY NAME		PERMIT #
Fiesta Pizza	5/27/2021	PR0061749

1. FOOD SAFETY CERTIFICATION

POINTS

Inspector Comments: Observed an expired food managers certificate. Isaac Hanna (2/17/21 SS) Provide a valid food managers certificate within 30 days.

Violation Description: Food facilities that prepare, handle or serve non-prepackaged potentially hazardous food, shall have an employee who has passed an approved food safety certification examination. Food safety certificate must be maintained at the food facility and made available for inspection. (113947.1 - 113947.5)

23. NO RODENTS, INSECTS, BIRDS, OR ANIMALS

POINTS

Inspector Comments: Observed several live and dead cockroaches in the following areas:

- a. floor at hand wash sink and warewash sink
- b. walls at warewash sink
- c. floor in customer area
- d. inside warewash sink

The facility was closed for this reason. In order to reopen the following must be conducted:

- 1. Eliminate the infestation of cockroaches from the food facility by using only approved methods.
- 2. Remove all evidence of the infestation and thoroughly clean and sanitize all affected surfaces.
- Construct, equip, maintain and operate the food facility so as to prevent the entrance and harborage of animals, birds, insects and vermin.

Once completed call this office at 951-358-5172 to schedule reinspection.

Violation Description: Each food facility shall be kept free of vermin. Only approved animals, such as service animals or decorative fish in aquariums, are permitted inside a food facility. (114259.1, 114259.4, 114259.5)

24. VERMIN PROOFING, AIR CURTAINS, SELF-CLOSING DOORS

POINTS

Inspector Comments: 1. Observed the air curtain disconnected or in disrepair. Repair, reconnect or install an insect exclusion device (i.e. Air curtain, Fly fan) so that it automatically activates as necessary to prevent flying pests from entering the facility.

- 2. Observed the back door propped open.
- 3. Observed a gap underneath the front door.

Exterior doors shall be self-closing, without gaps or openings, and maintained closed when not actively in use to prevent vermin entry.

Violation Description: Each food facility shall be constructed, equipped, maintained, and operated to prevent the entrance and harborage of animals, including birds and vermin. (114259, 114259.2, 114259.3)

30. TOXIC SUBSTANCES PROPERLY IDENTIFIED, STORED, USED

POINTS

Inspector Comments: Observed a spray bottle of Clorox cleaner stored on top of the prep table next to chicken wings. All chemicals and poisonous substances shall be stored separate from food and food-related items.

Violation Description: All poisonous substances, detergents, bleaches, and cleaning compounds shall be stored in an approved manner which prevents contamination of food or food-contact surfaces. All poisonous or toxic substances shall be properly labeled. (114254, 114254.1, 114254.2)

34. UTENSILS AND EQUIPMENT APPROVED, GOOD REPAIR

POINTS

Inspector Comments: 1. Observed an accumulation of grime, dust, grease and old food debris in the following locations:

a. hood and hood filters

b. light switches

Maintain all equipment, utensils and facilities clean, fully operative and in good repair

2. Observed the restroom vent cover to be missing. Provide the exhaust fan cover.

Violation Description: All utensils and equipment shall be approved and in good repair. (114130, 114130.1-114130.6, 114132, 114133, 114137, 114175, 114177, 114257)

V 1.23 DAQRBVHO2 10/31/2022 11:16 PM Page 2 of 4



County of Riverside DEPARTMENT OF ENVIRONMENTAL HEALTH

www.rivcoeh.org

FOOD ESTABLISHMENT INSPECTION FORM

FACILITY NAME	DATE	PERMIT #
Fiesta Pizza	5/27/2021	PR0061749

38. ADEQUATE VENTILATION & LIGHTING: DESIGNATED AREAS; USE

POINTS

Inspector Comments: Observed filters missing on the backside of the hood. Replace the filters.

Violation Description: Mechanical exhaust ventilation shall be provided to remove toxic gases, heat, grease, vapors, and smoke. All areas of a food facility shall have sufficient ventilation to facilitate proper food storage and provide a reasonable condition of comfort for each employee. Toilet rooms shall be vented to the outside air by a screened openable window, an air shaft, or a light-switch activated exhaust fan. Adequate lighting shall be provided in all areas to facilitate cleaning and inspection. Light fixtures in areas where open food is stored, served, prepared, and where utensils are washed shall be of shatterproof construction or protected with light shields. (114149, 114149.1, 114149.2, 114149.3, 114252, 114252.1)

41. PLUMBING: PROPERLY INSTALLED, GOOD REPAIR

POINTS

Inspector Comments: Upon arrival observed the handwash sink to be clogged and the employee using the warwash sink to wash his hands.

Owner was able to unclog the sink while onsite.

Repair and maintain all plumbing fixtures fully operative, clean and in good repair so as to prevent potential contamination of food and food contact surface equipment.

Violation Description: All plumbing shall be installed in compliance with local plumbing ordinances, shall be maintained so as to prevent any contamination, and shall be kept clean, fully operative, and in good repair. All food-related equipment drain lines must discharge through an approved indirect connection. Any hose used for conveying potable water shall be made from approved material and used for no other purpose. (114171, 114189.1, 114190, 114192(b,c), 114193, 114193.1, 114199, 114201, 114269)

43. TOILET FACILITIES: PROPERLY CONSTRUCTED, SUPPLIED, CLEANED

POINTS

Inspector Comments: Observed the restroom door propped open.

Maintain restroom doors closed.

Violation Description: Toilet facilities shall be maintained clean, sanitary, and in good repair. Toilet rooms shall be separated by a well-fitting self-closing door. Toilet tissue shall be provided in a permanently installed dispenser at each toilet. Toilet facilities shall be provided for patrons in establishments with more than 20,000 sq. ft. and in establishments offering on-site consumption. (114250, 114250.1, 114276)

44. PREMISES; PERSONAL ITEM STORAGE AND CLEANING ITEM STORAGE

POINTS

Inspector Comments: Observed open employee beverages stored on the pizza prep table. All personal drinks are to be maintained covered and stored in a manner to prevent contamination.

Violation Description: Lockers or another approved area for personal belongings shall be provided. The premises of each food facility shall be kept clean and free of litter and items that are unnecessary to the operation or maintenance of the facility. At least one janitorial sink with hot and cold running water shall be provided. Cleaning supplies and equipment shall be stored separate from food and food-related areas. Mops shall be stored in such a way that allows air-drying. (114123, 114256, 114256.1, 114256.2, 114256.4, 114279, 114281, 114282)

45. FLOORS, WALLS, CEILING: GOOD REPAIR / FULLY ENCLOSED

POINTS

 $\textbf{Inspector Comments:} \ 1. \ \textbf{Observed gaps around the stainless wall covering at the handwash sink and warewash sink}.$

Observed gaps in the grout and cove base at the handwash sink and warewash sink areas.

Effectively seal all crevices (i.e. gaps and cracks) throughout the facility to eliminate potential vermin (including insects) harborage.

Violation Description: The floors, walls, ceilings finishes must be of an approved material, durable, smooth, nonabsorbent, and easily cleanable. Food facilities shall be fully enclosed. (114143 (d), 114257, 114266, 114268, 114271, 114272)

46. FLOORS, WALLS, AND CEILINGS: CLEAN

POINTS

Inspector Comments: Observed an accumulation of grime, old food debris and grease in the following areas:

a. ceiling at vents

b. walls

c. floor sink at warewash sink

d. floors under stand mixer

e. floors at oven and under equipment

Thoroughly clean and maintain the floors (including the floor sinks and drains), walls, and ceilings in a clean and sanitary manner.

Violation Description: Floors, walls, and ceilings shall be maintained clean. (114257, 114268.1)

V 1.23 DAQRBVHO2 10/31/2022 11:16 PM Page 3 of 4



County of Riverside DEPARTMENT OF ENVIRONMENTAL HEALTH

www.rivcoeh.org

FOOD ESTABLISHMENT INSPECTION FORM

FACILITY NAME	DATE	PERMIT #
Fiesta Pizza	5/27/2021	PR0061749

56. COVID 19 - FOLLOWING STATE OF CALIFORNIA GUIIDELINES

POINTS

Inspector Comments: Observed in compliance with Industry Guidance.

0

Overall Inspection Comments

At this time this facility has failed to meet the minimum requirements of the CA Health & Safety Code (85=B). A reinspection will be set for one week 6/3/21. Ensure violations listed on this report are corrected by this date in order to be re-scored. "A" card removed and "B" card posted. "B" card must remain posted until removed by an employee of this department (do not move, remove, or block placards to avoid penalty). If you have questions, contact Allie Buse or Emily Piehl at 951-358-5172.

In addition, this facility was closed for cockroach infestation.

Did you know that effective January 1, 2018, the California Health and Safety Code was amended to make it easier for food facilities to donate food? Please consider donating your excess food product to a local food bank, pantry, or soup kitchen. As a good faith food donor, you are protected from civil and criminal liability if the food product later causes harm to its recipient, unless the injury is a direct result of gross negligence or intentional misconduct in the preparation or handling of the donated food. See Section 171425 of the Civil Code and Sections 114432 to 114434 inclusive of the Health and Safety Code. For more information visit our website at www.rivcoeh.org.

Signature	
Signature not captured due to COVID 19 pandemic.	Enily Pieh
Isaac Hanna	Emily Piehl
Person in Charge	Environmental Health Specialist
05/27/2021	05/27/2021

V 1.23 DAQRBVHO2 10/31/2022 11:16 PM Page 4 of 4

REASONS FOR IMMEDIATE CLOSURE OF A FOOD FACILITY

Per California Health and Safety Code Section 114409 (a):

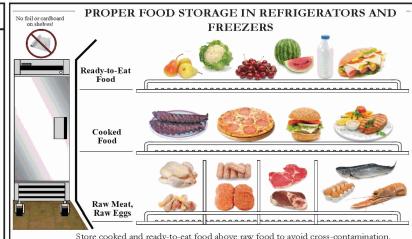
"If any imminent health hazard is found, unless the hazard is immediately corrected, an enforcement officer may temporarily suspend the permit and order the food facility immediately closed."

A food facility may be closed for any of the following reasons:

- · Overflowing sewage (inside or outside the facility)
- · No potable water
- · No hot water
- · No electricity
- · Rodent or insect infestation
- Any other conditions at the facility that may create an imminent public health risk

In addition to the reasons above, Per California Heath and Safety Code Section 114411:

"The enforcement agency may, after providing opportunity for a hearing, modify, suspend, or revoke a permit for serious or repeated violations of any requirement of this part or for interference in the performance of the duty of the enforcement officer."



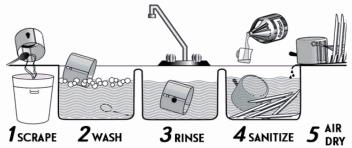
Store cooked and ready-to-eat food above raw food to avoid cross-contamination.

Keep all food covered to prevent contamination

MANUAL SANITIZING OF EQUIPMENT AND UTENSILS USING A THREE COMPARTMENT SINK

- 1. SCRAPE, clean, or soak items as necessary before washing.
- 2. WASH items in detergent and hot water of at least 100°F in the first sink.
- 3. RINSE items in clear water in the second sink
- 4. SANITIZE by submerging each item in a sanitizing solution in the third sink. Use one of the following sanitizing methods:
 - \bullet 100ppm of a chlorine based sanitizer for a minimum of 30 seconds in the solution
 - 200ppm of a quaternary ammonium based sanitizer for a minimum of 60 seconds in the solution
 - 25ppm of an iodine based sanitizer for a minimum of 60 seconds in the solution
 - Water at a temperature of 171°F for a minimum of 30 seconds in solution

5. AIR DRY all items on the drain board.



PROPER COOLING OF FOOD IN YOUR FACILITY

Potentially hazardous foods should always be rapodly cooled.

TIME IS THE KEY FACTOR IN PROPER COOLING

- Foods must cool from 135°F to 70°F in 2 hours or less
- Foods must cool from 70°F to 41°F in 4 hours or less

Use one of the following methods to cool food properly:

- Break large foods down into smaller portions and place in shallow pans no more than 4 inches deep. Metal pans cool better than glass or plastic pans.
- Add ice as an ingredient to replace water used in the recipe.
- Place foods within an ice bath and frequently stir the foods to speed the cooling process.
- · Loosely cover foods so that heat and steam can escape during cooling.
- Arrange containers within a refrigeration unit so that air can flow properly around containers.
- Use special equipment like chill paddles or blast chillers to rapidly bring down food temperature.

Use an accurate thermometer to verify the food is being cooled within proper timeframes

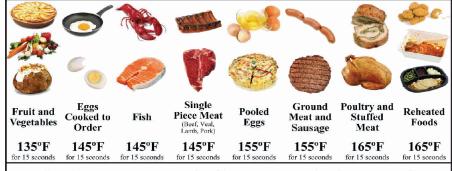
PROPER FOOD THAWING METHODS

- Under refrigeration
- In a microwave oven on "defrost"
 - Submerged under cold running water in an approved preparation sink for no longer than 2 hours
 - As part of the cooking process



INTERNAL COOKING TEMPERATURES

Use a probe thermometer to take internal cooking temperatures



Food temperature cannot be felt - use your probe thermometer!



FOR QUESTIONS OR COMMENTS CONTACT YOUR LOCAL AREA OFFICE

BLYTHE 260 N Broadw

260 N Broadway Blythe, CA 92225 Phone 760-921-5090 Fax 760-921-5085 CORONA 2275 S Main St #204 Corona, CA 92882 Phone 951-273-9140 Fax 951-520-8319 HEMET 800 S Sanderson Ave #200 Hemet, CA 92545 Phone 951-766-2824 Fax 951-766-7874 INDIO 47-950 Arabia St #A Indio, CA 92201 Phone 760-863-8287 Fax 760-863-8303 MURRIETA 30135 Technology Dr #250 Murrieta, CA 92563 Phone 951-461-0284 Fax 951-461-0245 PALM SPRINGS 554 S Paseo Dorotea Palm Springs, CA 92264 Phone 760-320-1048 Fax 760-320-1470 RIVERSIDE 4065 County Circle Dr #104 Riverside, CA 92503 Phone 951-358-5172 Fax 951-358-5017

DES-31 (REV 10/18)