

County of Riverside DEPARTMENT OF ENVIRONMENTAL HEALTH

www.rivcoeh.org

FOOD ESTABLISHMENT INSPECTION FORM

FACILITY NAME Little Caesars #5962							DATE TIME IN 10/26/2020 10:30 AM		11:55 AM		
						FACILITY DESCRIPTION Not Applicable					
PERMIT HOLDER						EMAIL					
Little Caesar Enterprises Inc						Not Specifie	d		Major Vi	olations	0
PERMIT #	EXPIRATION DATE	SERVICE	REINSPECTION DATE	FACILITY PHONE #	PE	DISTRICT	INSPECTOR NAME				
PR0042375	05/31/2023	Follow-up inspection	4/26/2021	(949)293-9027	2620	0056	Sarah Miller		Points De	ducted	1

The conditions listed below correspond to violations of the California Health and Safety Code and/or Riverside County Ordinances and must be corrected as indicated by the enforcement officer. The Department of Environmental Health appreciates your cooperation.

Failure to correct listed violation(s) prior to the designated compliance date may necessitate an additional reinspection at a charge determined by Riverside County Ordinance 640.

Major / Minor Violations: Major Violations are those that pose an imminent risk to public health and warrant immediate closure of the food facility or immediate correction. Minor Violations are those violations that do not pose an imminent public health risk, but do warrant correction. GRADE REPRESENTS THE FOLLOWING RANGES: A = 100-90 Passed inspection / meets minimum health standards. B = 89-80 Did not pass inspection / does not meet minimum health standards. C = 79-0 Failed inspection / conditions exist which may pose a potential or actual threat to public health and safety. The facility is required to display a grade card in a conspicuous place selected by the Enforcement Officer. The grade card shall not be concealed and can only be removed or relocated by the Enforcement Officer per County Ordinance 492 / County Code Section 8.40.020



In = In compliance

COS = Corrected on-site

N/O = Not observed

N/A = Not applicable

OUT = Out of compliance

\circ			• • • • • • • • • • • • • • • • • • • •			
			DEMONSTRATION OF KNOWLEDGE	cos	MAJ	OUT
ln		N/A	1. Food safety certification			2
			Victor Delgado; ServSafe 8/24/2021	•		
			EMPLOYEE HEALTH AND HYGIENIC PRACTICES			
ln			2. Communicable disease; reporting, restrictions and exclusions		4	
ln	N/O		3. No persistent discharge from eyes, nose, and mouth			2
ln	N/O		4. Proper eating, tasting, drinking or tobacco use			2
			PREVENTING CONTAMINATION BY HANDS			
ln	N/O		5. Hands clean and properly washed; gloves used properly		4	2
ln			6. Adequate handwashing facilities supplied and accessible			2
			TIME AND TEMPERATURE RELATIONSHIPS			
(E)	N/O	N/A	7. Proper hot and cold holding temperatures		4	2
In	N/O	(N/A	8. Time as a public health control; procedures and records		4	2
In	N/O	N/A	9. Proper cooling methods		4	2
ln	N/O	N/A	10. Proper cooking time and temperature		4	2
In	N/O	N/A	11. Proper reheating procedures for hot holding		4	
			PROTECTION FROM CONTAMINATION			
ln	N/O	N/A	12. Returned and re-service of food			2
ln			13. Food: unadulterated, no spoilage, no contamination		4	2
ln	N/O	N/A	14. Food contact surfaces: clean and sanitized		4	2
			Quaternary ammonium; 200ppm /			

			FOOD FROM APPROVED SOURCES	cos	MAJ	OUT
ln			15. Food obtained from approved sources		4	2
ln	N/O	N/A	16. Compliance with shell stock tags, condition, display			2
In	N/O	N/A	17. Compliance with Gulf Oyster regulations			2
			CONFORMANCE WITH APPROVED PROCEDURES			
In		N/A	18. Compliance with variance, specialized process, and HACCP			2
			plan CONSUMER ADVISORY			
In		(N/A	19. Written disclosure and reminder statements provided for raw or undercooked foods			1
			SCHOOL AND HEALTHCARE PROHIBITED FOODS			
ln		(N/A	20. Licensed health care facilities / public and private schools; prohibited foods not offered		4	2
			WATER / HOT WATER			
(h)			21. Hot and cold water available		4	2
			Water Temperature 120°F			
			LIQUID WASTE DISPOSAL			
(h)			22. Sewage and wastewater properly disposed		4	2
			VERMIN			
(ln)			23. No rodents, insects, birds, or animals		4	2
(In)		N/A	24. Vermin proofing, air curtains, self-closing doors			1

SUPERVISION / PERSONAL CLEANLINESS	OUT			
25. Person in charge present and performs duties, demostration of knowledge	2			
26. Personal cleanliness and hair restraints				
GENERAL FOOD SAFETY REQUIREMENTS				
27. Approved thawing methods, frozen food storage	1			
28. Food separated and protected from contamination				
29. Washing fruits and vegetables				
30. Toxic substances properly identified, stored, used				
FOOD STORAGE / DISPLAY / SERVICE				
31. Adequate food storage; food storage containers identified	1			
32. Consumer self-service	1			
33. Food properly labeled; honestly presented; menu labeling	1			

EQUIPMENT / UTENSILS / LINENS	OUT		
34. Utensils and equipment approved, good repair			
 Warewashing: installed, maintained, proper use, test materials 	1		
36. Equipment / utensils: installed, clean, adequate capacity			
37. Equipment, utensils, and linens: storage and use	1		
38. Adequate ventilation and lighting; designated areas, use			
39. Thermometers provided and accurate			
40. Wiping cloths: properly used and stored			
PHYSICAL FACILITIES			
41. Plumbing: properly installed, good repair	1		
42. Refuse properly disposed; facilities maintained			
43. Toilet facilities: properly constructed, supplied, cleaned	1		
44. Premises; personal item storage and cleaning item storage	1		

PERMANENT FOOD FACILITIES	OUT		
45. Floors, walls, ceilings: good repair / fully enclosed	1		
46. Floors, walls, and ceilings: clean			
47. No unapproved private homes / living or sleeping quarters	1		
SIGNS / REQUIREMENTS			
48. Last inspection report available			
49. Food Handler certifications available, current, and complete			
50. Grade card and signs posted, visible			
COMPLIANCE AND ENFORCEMENT			
51. Plans approved / submitted			
52. Permit available / current			
53. Permit suspended / revoked			
54. Voluntary condemnation			
55. Impound			

DAJWCSYGN 10/30/2022 V 1.23 Page 1 of 3



County of Riverside DEPARTMENT OF ENVIRONMENTAL HEALTH

www.rivcoeh.org

FOOD ESTABLISHMENT INSPECTION FORM

FACILITY NAME	DATE	PERMIT #
Little Caesars #5962	10/26/2020	PR0042375

6. ADEQUATE HANDWASHING FACILITIES SUPPLIED & ACCESSIBLE

POINTS

Inspector Comments: Observed the back handwash sink not equipped with paper towels. Ensure all handwash sinks are stocked with paper towels.

Violation Description: Adequate facilities exclusively for handwashing shall be provided in food preparation areas and within toilet rooms. Handwashing soap, and towels or drying device, shall be provided in dispensers. Handwashing facilities shall be clean, unobstructed, and accessible at all times for employee use. (113953, 113953.1, 113953.2, 114067(f), 114143 (e))

23. NO RODENTS, INSECTS, BIRDS, OR ANIMALS

POINTS

Inspector Comments: Note: No rodent droppings observed in the facility at the time of the inspection. Facility was serviced by EcoLab on 10/23/2020; report stated no rodent activity was found. Continue to regularly clean facility to monitor for new pest activity.

Violation Description: Each food facility shall be kept free of vermin. Only approved animals, such as service animals or decorative fish in aquariums, are permitted inside a food facility. (114259.1, 114259.4, 114259.5)

36. EQUIPMENT / UTENSILS PROPERLY INSTALLED, CLEAN; ADEQUATE CAPACITY

POINTS

Inspector Comments: Observed the inside of the spray nozzle at the 3-compartment sink soiled. Clean and maintain sprayer clean.

Violation Description: All utensils and equipment shall be clean and installed in an approved manner. Equipment type and quantity shall be adequate for the operation.(114115, 114130.3, 114139, 114153, 114163, 114165, 114167, 114169, 114175, 114180, 114182, 114257)

46. FLOORS, WALLS, AND CEILINGS: CLEAN

POINTS

Inspector Comments: Observed the floor under the oven soiled with food debris. Clean and maintain floor clean.

1

Violation Description: Floors, walls, and ceilings shall be maintained clean. (114257, 114268.1)

56. COVID 19 - FOLLOWING STATE OF CALIFORNIA GUIIDELINES

POINTS

Inspector Comments: Observed in compliance with Industry Guidance.



Overall Inspection Comments

This reinspection was conducted due to the downgrade and closure of the facility on 10/23/2020. At this time, all violations from the previous inspection report have been corrected except for those listed above. "B" card and "Facility Closed" sign have been removed and "A" card has been posted. The facility is no longer closed.

Did you know that effective January 1, 2018, the California Health and Safety Code was amended to make it easier for food facilities to donate food? Please consider donating your excess food product to a local food bank, pantry, or soup kitchen. As a good faith food donor, you are protected from civil and criminal liability if the food product later causes harm to its recipient, unless the injury is a direct result of gross negligence or intentional misconduct in the preparation or handling of the donated food. See Section 171425 of the Civil Code and Sections 114432 to 114434 inclusive of the Health and Safety Code. For more information visit our website at www.rivcoeh.org.

V 1.23 DAJWCSYGN 10/30/2022 6:36 PM Page 2 of 3



County of Riverside DEPARTMENT OF ENVIRONMENTAL HEALTH

www.rivcoeh.org

FOOD ESTABLISHMENT INSPECTION FORM

FACILITY NAME Little Caesars #5962	DATE 10/26/2020 PERMIT # PR0042375
Signature	
Signature not captured due to	Sarah Mitter

Sarah Miller

Signature not captured due to

COVID 19 pandemic.

Joanna Ramirez

Person in Charge

Environmental Health Specialist

10/26/2020 10/26/2020

V 1.23 DAJWCSYGN 10/30/2022 6:36 PM Page 3 of 3

REASONS FOR IMMEDIATE CLOSURE OF A FOOD FACILITY

Per California Health and Safety Code Section 114409 (a):

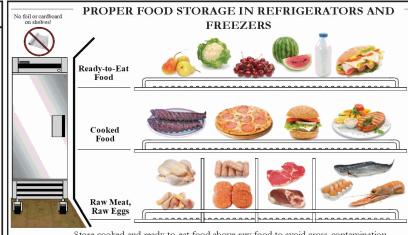
"If any imminent health hazard is found, unless the hazard is immediately corrected, an enforcement officer may temporarily suspend the permit and order the food facility immediately closed."

A food facility may be closed for any of the following reasons:

- · Overflowing sewage (inside or outside the facility)
- · No potable water
- · No hot water
- · No electricity
- · Rodent or insect infestation
- Any other conditions at the facility that may create an imminent public health risk

In addition to the reasons above, Per California Heath and Safety Code Section 114411:

"The enforcement agency may, after providing opportunity for a hearing, modify, suspend, or revoke a permit for serious or repeated violations of any requirement of this part or for interference in the performance of the duty of the enforcement officer."



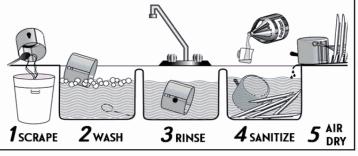
Store cooked and ready-to-eat food above raw food to avoid cross-contamination.

Keep all food covered to prevent contamination

MANUAL SANITIZING OF EQUIPMENT AND UTENSILS USING A THREE COMPARTMENT SINK

- 1. SCRAPE, clean, or soak items as necessary before washing.
- 2. WASH items in detergent and hot water of at least 100°F in the first sink.
- 3. RINSE items in clear water in the second sink
- 4. SANITIZE by submerging each item in a sanitizing solution in the third sink. Use one of the following sanitizing methods:
 - \bullet 100ppm of a chlorine based sanitizer for a minimum of 30 seconds in the solution
 - 200ppm of a quaternary ammonium based sanitizer for a minimum of 60 seconds in the solution
 - \bullet 25ppm of an iodine based sanitizer for a minimum of 60 seconds in the solution
 - Water at a temperature of 171°F for a minimum of 30 seconds in solution

5. AIR DRY all items on the drain board.



PROPER COOLING OF FOOD IN YOUR FACILITY

Potentially hazardous foods should always be rapodly cooled.

TIME IS THE KEY FACTOR IN PROPER COOLING

- Foods must cool from 135°F to 70°F in 2 hours or less
- Foods must cool from 70°F to 41°F in 4 hours or less

Use one of the following methods to cool food properly:

- Break large foods down into smaller portions and place in shallow pans no more than 4 inches deep. Metal pans cool better than glass or plastic pans.
- Add ice as an ingredient to replace water used in the recipe.
- Place foods within an ice bath and frequently stir the foods to speed the cooling process.
- · Loosely cover foods so that heat and steam can escape during cooling.
- Arrange containers within a refrigeration unit so that air can flow properly around containers.
- Use special equipment like chill paddles or blast chillers to rapidly bring down food temperature.

Use an accurate thermometer to verify the food is being cooled within proper timeframes

PROPER FOOD THAWING METHODS

- Under refrigeration
- 2. In a microwave oven on "defrost"
 - Submerged under cold running water in an approved preparation sink for no longer than 2 hours
 - As part of the cooking process




INTERNAL COOKING TEMPERATURES

Use a probe thermometer to take internal cooking temperatures



Food temperature cannot be felt - use your probe thermometer!



FOR QUESTIONS OR COMMENTS CONTACT YOUR LOCAL AREA OFFICE

BLYTHE 60 N Broadw

260 N Broadway Blythe, CA 92225 Phone 760-921-5090 Fax 760-921-5085 CORONA 2275 S Main St #204 Corona, CA 92882 Phone 951-273-9140 Fax 951-520-8319 HEMET 800 S Sanderson Ave #200 Hemet, CA 92545 Phone 951-766-2824

Fax 951-766-7874

INDIO 47-950 Arabia St #A Indio, CA 92201 Phone 760-863-8287 Fax 760-863-8303 MURRIETA 30135 Technology Dr #250 Murrieta, CA 92563 Phone 951-461-0284 Fax 951-461-0245 PALM SPRINGS 554 S Paseo Dorotea Palm Springs, CA 92264 Phone 760-320-1048 Fax 760-320-1470 RIVERSIDE 4065 County Circle Dr #104 Riverside, CA 92503 Phone 951-358-5172 Fax 951-358-5017

DES-31 (REV 10/18)