

www.rivcoeh.org

FOOD ESTABLISHMENT INSPECTION FORM

TO CELL TO WILL					8/23/2022	TIME IN 12:30 PM	TIME OUT 2:55 PM				
				FACILITY DESCRIPTION Not Applicable							
PERMIT HOLDER				EMAIL							
BEST AMERICAN HOSPITILITY INC					Not Specifie	d		Major Vi	olations	1	
PERMIT #	EXPIRATION DATE	SERVICE	REINSPECTION DATE	FACILITY PHONE #	PE	DISTRICT	INSPECTOR NAME				
PR0002989	03/31/2023	Routine inspection	12/23/2022	(404)239-0808	3620	0002	Brittany Porto		Points De	ducted	10

The conditions listed below correspond to violations of the California Health and Safety Code and/or Riverside County Ordinances and must be corrected as indicated by the enforcement officer. The Department of Environmental Health appreciates your cooperation.

Failure to correct listed violation(s) prior to the designated compliance date may necessitate an additional reinspection at a charge determined by Riverside County Ordinance 640.

Major / Minor Violations: Major Violations are those that pose an imminent risk to public health and warrant immediate closure of the food facility or immediate correction. Minor Violations are those violations that do not pose an imminent public health risk, but do warrant correction. GRADE REPRESENTS THE FOLLOWING RANGES: A = 100-90 Passed inspection / meets minimum health standards. B = 89-80 Did not pass inspection / does not meet minimum health standards. C = 79-0 Failed inspection / conditions exist which may pose a potential or actual threat to public health and safety. The facility is required to display a grade card in a conspicuous place selected by the Enforcement Officer. The grade card shall not be concealed and can only be removed or relocated by the Enforcement Officer per County Ordinance 492 / County Code Section 8.40.020



In = In compliance

COS = Corrected on-site

N/O = Not observed

N/A = Not applicable

OUT = Out of compliance

_				_		
			DEMONSTRATION OF KNOWLEDGE	cos	MAJ	OUT
(h)		N/A	1. Food safety certification			2
			Rosaura Ramos SS 5/18/27			
			EMPLOYEE HEALTH AND HYGIENIC PRACTICES			
ln			2. Communicable disease; reporting, restrictions and exclusions		4	
(ln)	N/O		3. No persistent discharge from eyes, nose, and mouth			2
(E)	N/O		4. Proper eating, tasting, drinking or tobacco use			2
			PREVENTING CONTAMINATION BY HANDS			
ln	N/O		5. Hands clean and properly washed; gloves used properly		4	2
(E)			6. Adequate handwashing facilities supplied and accessible			2
			TIME AND TEMPERATURE RELATIONSHIPS			
ln	N/O	N/A	7. Proper hot and cold holding temperatures		4	2
ln	N/O	(N/A	8. Time as a public health control; procedures and records		4	2
In	N/O	N/A	9. Proper cooling methods		4	2
(E)	N/O	N/A	10. Proper cooking time and temperature		4	2
ln	N/O	N/A	11. Proper reheating procedures for hot holding		4	
			PROTECTION FROM CONTAMINATION			
(E)	N/O	N/A	12. Returned and re-service of food			2
ln			13. Food: unadulterated, no spoilage, no contamination		4	2
In	N/O	N/A	14. Food contact surfaces: clean and sanitized	+	4	2
			Measured 400ppm / Measured 104			

			FOOD FROM APPROVED SOURCES	cos	MAJ	OUT
ln			15. Food obtained from approved sources		4	2
In	N/O	N/A	16. Compliance with shell stock tags, condition, display			2
In	N/O	N/A	17. Compliance with Gulf Oyster regulations			2
			CONFORMANCE WITH APPROVED PROCEDURES			
In		N/A	18. Compliance with variance, specialized process, and HACCP			2
			plan CONSUMER ADVISORY			
In		(N/A	19. Written disclosure and reminder statements provided for raw or			1
"		•	undercooked foods			
			SCHOOL AND HEALTHCARE PROHIBITED FOODS			
In		N/A	20. Licensed health care facilities / public and private schools; prohibited foods not offered		4	2
			WATER / HOT WATER			
(h)			21. Hot and cold water available		4	2
			Water Temperature 3-comp 120°F			
			LIQUID WASTE DISPOSAL			
(h)			22. Sewage and wastewater properly disposed		4	2
			VERMIN			
(h)			23. No rodents, insects, birds, or animals		4	2
(h)		N/A	24. Vermin proofing, air curtains, self-closing doors			1

SUPERVISION / PERSONAL CLEANLINESS	OUT
25. Person in charge present and performs duties, demostration of knowledge	2
26. Personal cleanliness and hair restraints	1
GENERAL FOOD SAFETY REQUIREMENTS	
27. Approved thawing methods, frozen food storage	1
28. Food separated and protected from contamination	2
29. Washing fruits and vegetables	1
30. Toxic substances properly identified, stored, used	1
FOOD STORAGE / DISPLAY / SERVICE	
31. Adequate food storage; food storage containers identified	1
32. Consumer self-service	1
33. Food properly labeled; honestly presented; menu labeling	1

EQUIPMENT / UTENSILS / LINENS	OUT
34. Utensils and equipment approved, good repair	<u>G</u>
35. Warewashing: installed, maintained, proper use, test materials	1
36. Equipment / utensils: installed, clean, adequate capacity	0
37. Equipment, utensils, and linens: storage and use	1
38. Adequate ventilation and lighting; designated areas, use	1
39. Thermometers provided and accurate	1
40. Wiping cloths: properly used and stored	1
PHYSICAL FACILITIES	
41. Plumbing: properly installed, good repair	1
42. Refuse properly disposed; facilities maintained	1
43. Toilet facilities: properly constructed, supplied, cleaned	1
44. Premises; personal item storage and cleaning item storage	1

PERMANENT FOOD FACILITIES	OUT
45. Floors, walls, ceilings: good repair / fully enclosed	0
46. Floors, walls, and ceilings: clean	1
47. No unapproved private homes / living or sleeping quarters	1
SIGNS / REQUIREMENTS	
48. Last inspection report available	
49. Food Handler certifications available, current, and complete	1
50. Grade card and signs posted, visible	
COMPLIANCE AND ENFORCEMENT	
51. Plans approved / submitted	
52. Permit available / current	
53. Permit suspended / revoked	
54. Voluntary condemnation	
55. Impound	

DAGOJMLUK 11/1/2022 V 1.23 Page 1 of 4



www.rivcoeh.org

FOOD ESTABLISHMENT INSPECTION FORM

FACILITY NAME		PERMIT#
CHURCHS CHICKEN #902	8/23/2022	PR0002989

7. PROPER HOT & COLD HOLDING TEMPERATURES

POINTS

2

Inspector Comments: Measured raw chicken in walk-in cooler holding at 38F-47F. Several packages of raw chicken on cooling rack adjacent to door was voluntarily discarded at this time. Ensure all potentially hazardous food is maintained at proper holding temperature.

Violation Description: Potentially hazardous food shall be held at or below 41°F / 45°F or at or above 135°F. Potentially hazardous food removed from proper holding temperature during preparation must be returned to proper temperature within 2 hours. Potentially hazardous food shall be received at proper temperature without evidence of temperature abuse. (113996, 113998, 114037)

14. FOOD CONTACT SURFACES; CLEAN AND SANITIZED

POINTS

4

Inspector Comments: Measured quat sanitizer solution at 400ppm during active warewashing. Instructed person in charge to decrease sanitizer solution to 200ppm at this time. Instructed person in charge to contact service company to adjust dispenser to provided 200ppm quat solution. All employees are to dilute solution to read 200ppm prior to warewashing. Discussed providing a sign at warewash area so all employees are aware to check solution prior to warewashing.

Violation Description: All food contact surfaces of utensils and equipment shall be properly cleaned and sanitized. Food contact surfaces shall be clean to the sight and touch, no accumulation of dust, dirt, food residue, and other debris. (114097, 114099.1, 114099.2, 114099.4, 114099.6, 114099.7, 114101(b-d), 114105, 114109, 114111, 114113, 114115, 114117, 114118, 114123, 114125(b), 114130.2, 114130.5, 114141)

24. VERMIN PROOFING, AIR CURTAINS, SELF-CLOSING DOORS

POINTS

0

Inspector Comments: Observed pass thru window maintained open when not in use. Ensure pass thru window is closed when not in use to prevent vermin entry.

Violation Description: Each food facility shall be constructed, equipped, maintained, and operated to prevent the entrance and harborage of animals, including birds and vermin. (114259, 114259.2, 114259.3)

34. UTENSILS AND EQUIPMENT APPROVED, GOOD REPAIR

POINTS

1

Inspector Comments: Measured walk-in cooler holding food at 38F-47F in different parts of unit. Facility is given 24 Hours to repair walk-in cooler to hold food at 41F or below, failure to comply will result in facility closure. Facility allowed the use of ice to maintain potentially hazardous food at 41F or below and to maintain all potentially hazardous food in area of cooler that is holding proper temperature at this time.

Observed nonfunctional cold top unit at cookline. Facility was not using this unit at this time. Repair unit to hold food at 41F or below.

Observed shelving inside reach-in freezer to be rusted. Repair/ replace shelving in an approved manner.

Violation Description: All utensils and equipment shall be approved and in good repair. (114130, 114130.1-114130.6, 114132, 114133, 114137, 114177, 114177, 114257)

36. EQUIPMENT / UTENSILS PROPERLY INSTALLED, CLEAN: ADEQUATE CAPACITY

POINTS

4

Inspector Comments: Observed an accumulation of grease and residue on lights above hot holding unit for chicken at cookline. properly clean and sanitize area in an approved manner.

All equipment and utensils shall be kept clean and free of an accumulation of dust, dirt, food residue, and other debris.

Violation Description: All utensils and equipment shall be clean and installed in an approved manner. Equipment type and quantity shall be adequate for the operation.(114115, 114130.3, 114139, 114153, 114163, 114165, 114167, 114169, 114175, 114180, 114182, 114257)

40. WIPING CLOTHS: PROPERLY USED AND STORED

POINTS

Inspector Comments: Observed wiping cloths stored in soiled sanitizer solution below 3-compartment sink. Ensure sanitizer solution is changed regularly.

Violation Description: Wiping cloths used to clean food spills shall be used only once, unless stored in an approved concentration of sanitizer solution and laundered daily. (114135, 114185.1, 114185.3(d-e))

V 1.23 DAGOJMLUK 11/1/2022 6:21 PM Page 2 of 4



www.rivcoeh.org

FOOD ESTABLISHMENT INSPECTION FORM

FACILITY NAME	DATE	PERMIT#
CHURCHS CHICKEN #902	8/23/2022	PR0002989

45. FLOORS, WALLS, CEILING: GOOD REPAIR / FULLY ENCLOSED



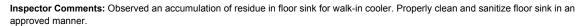
Inspector Comments: This inspection was also a reinspection after facility was placed on structural upgraded from hearing conducted on 5/3/22. At this time the following items from previous report have not been completed:

- 1) Deteriorated grout on floor tiles throughout facility
- 2 Possible leak at ceiling in cabinet above bulk flour storage rack.
- 3) Damaged walls below walk-in cooler doors
- 4) Leak below fryers at cookline.
- 5) Accumulation of grease on fryer lines at cookline.
- A hearing will be held at 4065 County Circle Dr ste 104, Riverside CA 92503 at a date and time to follow.

Violation Description: The floors, walls, ceilings finishes must be of an approved material, durable, smooth, nonabsorbent, and easily cleanable. Food facilities shall be fully enclosed. (114143 (d), 114257, 114266, 114268, 114271, 114272)

46. FLOORS, WALLS, AND CEILINGS: CLEAN





Observed an accumulation of food debris on floor inside reach-n freezer. Properly clean floor in an approved manner.

Violation Description: Floors, walls, and ceilings shall be maintained clean. (114257, 114268.1)

49. FOOD HANDLER CERTIFICATIONS AVAILABLE, CURRENT, COMPLETE



Inspector Comments: Observed expired and unapproved Food handler Certificate.

All employees who handle food, utensils, or food equipment shall have a valid Riverside County Food Handler Certificate.

Violation Description: County of Riverside Environmental Health Food Handler Certification(s) are available and current for all employees who prepare, store, or serve exposed food. (Riverside County Ordinance 567)

Overall Inspection Comments

This was a routine inspection in conjunction to a compliant investigation (CO0084055). This inspection was also a reinspection after facility was placed on structural upgraded from hearing conducted on 5/3/22. At this time the following items from previous report have not been completed:

- 1) Deteriorated grout on floor tiles throughout facility
- 2 Possible leak at ceiling in cabinet above bulk flour storage rack.
- 3) Damaged walls below walk-in cooler doors.
- 4) Leak below fryers at cookline.
- 5) Accumulation of grease on fryer lines at cookline.

A hearing will be held at 4065 County Circle Dr ste 104, Riverside CA 92503 at a date and time to follow.

No signature captured due to pandemic, inspection report emailed to Ivonnne@bahinc.com and Ivonne@shoneys.com

Did you know that effective January 1, 2018, the California Health and Safety Code was amended to make it easier for food facilities to donate food? Please consider donating your excess food product to a local food bank, pantry, or soup kitchen. As a good faith food donor, you are protected from civil and criminal liability if the food product later causes harm to its recipient, unless the injury is a direct result of gross negligence or intentional misconduct in the preparation or handling of the donated food. See Section 171425 of the Civil Code and Sections 114432 to 114434 inclusive of the Health and Safety Code. For more information visit our website at www.rivcoeh.org.

V 1.23 DAGOJMLUK 11/1/2022 6:21 PM Page 3 of 4



www.rivcoeh.org

FOOD ESTABLISHMENT INSPECTION FORM

CHURCHS CHICKEN #902	8/23/2022	PR0002989
Signature		
Signature not captured due to	Brittany 2	anto

Signature not captured due to COVID 19 pandemic.

Rosaura Ramos Person in Charge **Brittany Porto Environmental Health Specialist**

08/23/2022 08/23/2022

V 1.23 DAGOJMLUK 11/1/2022 6:21 PM Page 4 of 4

REASONS FOR IMMEDIATE CLOSURE OF A FOOD FACILITY

Per California Health and Safety Code Section 114409 (a):

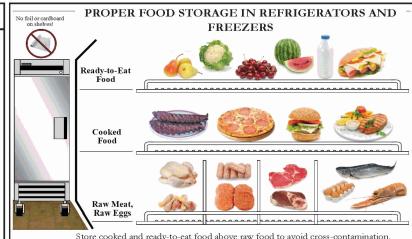
"If any imminent health hazard is found, unless the hazard is immediately corrected, an enforcement officer may temporarily suspend the permit and order the food facility immediately closed."

A food facility may be closed for any of the following reasons:

- · Overflowing sewage (inside or outside the facility)
- · No potable water
- · No hot water
- · No electricity
- · Rodent or insect infestation
- Any other conditions at the facility that may create an imminent public health risk

In addition to the reasons above, Per California Heath and Safety Code Section 114411:

"The enforcement agency may, after providing opportunity for a hearing, modify, suspend, or revoke a permit for serious or repeated violations of any requirement of this part or for interference in the performance of the duty of the enforcement officer."



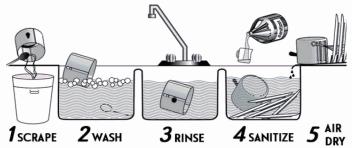
Store cooked and ready-to-eat food above raw food to avoid cross-contamination.

Keep all food covered to prevent contamination

MANUAL SANITIZING OF EQUIPMENT AND UTENSILS USING A THREE COMPARTMENT SINK

- 1. SCRAPE, clean, or soak items as necessary before washing.
- 2. WASH items in detergent and hot water of at least 100°F in the first sink.
- 3. RINSE items in clear water in the second sink
- 4. SANITIZE by submerging each item in a sanitizing solution in the third sink. Use one of the following sanitizing methods:
 - \bullet 100ppm of a chlorine based sanitizer for a minimum of 30 seconds in the solution
 - 200ppm of a quaternary ammonium based sanitizer for a minimum of 60 seconds in the solution
 - 25ppm of an iodine based sanitizer for a minimum of 60 seconds in the solution
 - Water at a temperature of 171°F for a minimum of 30 seconds in solution

5. AIR DRY all items on the drain board.



PROPER COOLING OF FOOD IN YOUR FACILITY

Potentially hazardous foods should always be rapodly cooled.

TIME IS THE KEY FACTOR IN PROPER COOLING

- Foods must cool from 135°F to 70°F in 2 hours or less
- Foods must cool from 70°F to 41°F in 4 hours or less

Use one of the following methods to cool food properly:

- Break large foods down into smaller portions and place in shallow pans no more than 4 inches deep. Metal pans cool better than glass or plastic pans.
- Add ice as an ingredient to replace water used in the recipe.
- Place foods within an ice bath and frequently stir the foods to speed the cooling process.
- · Loosely cover foods so that heat and steam can escape during cooling.
- Arrange containers within a refrigeration unit so that air can flow properly around containers.
- Use special equipment like chill paddles or blast chillers to rapidly bring down food temperature.

Use an accurate thermometer to verify the food is being cooled within proper timeframes

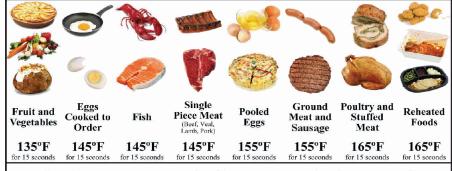
PROPER FOOD THAWING METHODS

- Under refrigeration
- In a microwave oven on "defrost"
 - Submerged under cold running water in an approved preparation sink for no longer than 2 hours
 - As part of the cooking process



INTERNAL COOKING TEMPERATURES

Use a probe thermometer to take internal cooking temperatures



Food temperature cannot be felt - use your probe thermometer!



FOR QUESTIONS OR COMMENTS CONTACT YOUR LOCAL AREA OFFICE

BLYTHE 260 N Broadw

260 N Broadway Blythe, CA 92225 Phone 760-921-5090 Fax 760-921-5085 CORONA 2275 S Main St #204 Corona, CA 92882 Phone 951-273-9140 Fax 951-520-8319 HEMET 800 S Sanderson Ave #200 Hemet, CA 92545 Phone 951-766-2824 Fax 951-766-7874 INDIO 47-950 Arabia St #A Indio, CA 92201 Phone 760-863-8287 Fax 760-863-8303 MURRIETA 30135 Technology Dr #250 Murrieta, CA 92563 Phone 951-461-0284 Fax 951-461-0245 PALM SPRINGS 554 S Paseo Dorotea Palm Springs, CA 92264 Phone 760-320-1048 Fax 760-320-1470 RIVERSIDE 4065 County Circle Dr #104 Riverside, CA 92503 Phone 951-358-5172 Fax 951-358-5017

DES-31 (REV 10/18)