

County of Riverside DEPARTMENT OF ENVIRONMENTAL HEALTH

www.rivcoeh.org

FOOD ESTABLISHMENT INSPECTION FORM

FACILITY NAME Bear Valley Market & Liquor					8/23/2019	TIME IN 12:00 PM					
					ICILITY DESCRIPTION Not Applicable						
PERMIT HOLDER				EMAIL							
Salam Haddad				George.Maio	daa@yahoo.com		Major Vi	olations	0		
PERMIT #	EXPIRATION DATE	SERVICE	REINSPECTION DATE	FACILITY PHONE #	PE	DISTRICT	INSPECTOR NAME				
PR0055483	04/30/2020	Follow-up inspection	Next Routine	(951)678-1670	3611	0044	Antonio Islas		Points De	ducted	3

The conditions listed below correspond to violations of the California Health and Safety Code and/or Riverside County Ordinances and must be corrected as indicated by the enforcement officer. The Department of Environmental Health appreciates your cooperation.

Failure to correct listed violation(s) prior to the designated compliance date may necessitate an additional reinspection at a charge determined by Riverside County Ordinance 640.

Major / Minor Violations: Major Violations are those that pose an imminent risk to public health and warrant immediate closure of the food facility or immediate correction. Minor Violations are those violations that do not pose an imminent public health risk, but do warrant correction. GRADE REPRESENTS THE FOLLOWING RANGES: A = 100-90 Passed inspection / meets minimum health standards. B = 89-80 Did not pass inspection / does not meet minimum health standards. C = 79-0 Failed inspection / conditions exist which may pose a potential or actual threat to public health and safety. The facility is required to display a grade card in a conspicuous place selected by the Enforcement Officer. The grade card shall not be concealed and can only be removed or relocated by the Enforcement Officer per County Ordinance 492 / County Code Section 8.40.020



In = In compliance

+ COS = Corrected on-site

N/O = Not observed

N/A = Not applicable

OUT = Out of compliance

\cup			mance Somected on-site			
			DEMONSTRATION OF KNOWLEDGE	cos	MAJ	OUT
ln		N/A	1. Food safety certification			2
			J. Aguilar FSP 6/21/21			
			EMPLOYEE HEALTH AND HYGIENIC PRACTICES			
ln			2. Communicable disease; reporting, restrictions and exclusions		4	
ln	N/O		3. No persistent discharge from eyes, nose, and mouth			2
(n)	N/O		4. Proper eating, tasting, drinking or tobacco use			2
			PREVENTING CONTAMINATION BY HANDS			
(E)	N/O		5. Hands clean and properly washed; gloves used properly		4	2
(E)			6. Adequate handwashing facilities supplied and accessible			2
			TIME AND TEMPERATURE RELATIONSHIPS			
ln	N/O	N/A	7. Proper hot and cold holding temperatures		4	2
In	N/O	N/A	8. Time as a public health control; procedures and records		4	2
In	N/O	N/A	9. Proper cooling methods		4	2
In	N/O	N/A	10. Proper cooking time and temperature		4	2
In	N/O	N/A	11. Proper reheating procedures for hot holding		4	
			PROTECTION FROM CONTAMINATION			
ln	N/O	N/A	12. Returned and re-service of food			2
(In)			13. Food: unadulterated, no spoilage, no contamination		4	2
ln	N/O	N/A	14. Food contact surfaces: clean and sanitized		4	2
			Reviewed properly / Reviewed properly			

			FOOD FROM APPROVED SOURCES	cos	MAJ	OUT
ln			15. Food obtained from approved sources		4	2
In	N/O	N/A	16. Compliance with shell stock tags, condition, display			2
In	N/O	N/A	17. Compliance with Gulf Oyster regulations			2
			CONFORMANCE WITH APPROVED PROCEDURES			
In		N/A	18. Compliance with variance, specialized process, and HACCP			2
			plan CONSUMER ADVISORY			
In		(N/A	19. Written disclosure and reminder statements provided for raw or			1
			undercooked foods			
			SCHOOL AND HEALTHCARE PROHIBITED FOODS			
In		(N/A	20. Licensed health care facilities / public and private schools; prohibited foods not offered		4	2
			WATER / HOT WATER			
ln			21. Hot and cold water available		4	2
			Water Temperature 3-comp sink 130°F			
			LIQUID WASTE DISPOSAL			
(h)			22. Sewage and wastewater properly disposed		4	2
			VERMIN			
(h)			23. No rodents, insects, birds, or animals		4	2
ln		N/A	24. Vermin proofing, air curtains, self-closing doors			1

SUPERVISION / PERSONAL CLEANLINESS	OUT	
25. Person in charge present and performs duties, demostration of knowledge	2	
26. Personal cleanliness and hair restraints	1	
GENERAL FOOD SAFETY REQUIREMENTS		
27. Approved thawing methods, frozen food storage	1	
28. Food separated and protected from contamination		
29. Washing fruits and vegetables		
30. Toxic substances properly identified, stored, used		
FOOD STORAGE / DISPLAY / SERVICE		
31. Adequate food storage; food storage containers identified	1	
32. Consumer self-service		
33. Food properly labeled; honestly presented; menu labeling	1	

EQUIPMENT / UTENSILS / LINENS	OUT	
34. Utensils and equipment approved, good repair	G	
35. Warewashing: installed, maintained, proper use, test materials		
36. Equipment / utensils: installed, clean, adequate capacity	1	
37. Equipment, utensils, and linens: storage and use	1	
38. Adequate ventilation and lighting; designated areas, use	1	
39. Thermometers provided and accurate		
40. Wiping cloths: properly used and stored		
PHYSICAL FACILITIES		
41. Plumbing: properly installed, good repair	1	
42. Refuse properly disposed; facilities maintained		
43. Toilet facilities: properly constructed, supplied, cleaned		
44. Premises; personal item storage and cleaning item storage		

PERMANENT FOOD FACILITIES	OUT	
45. Floors, walls, ceilings: good repair / fully enclosed	1	
46. Floors, walls, and ceilings: clean	1	
47. No unapproved private homes / living or sleeping quarters	1	
SIGNS / REQUIREMENTS		
48. Last inspection report available		
49. Food Handler certifications available, current, and complete	1	
50. Grade card and signs posted, visible		
COMPLIANCE AND ENFORCEMENT		
51. Plans approved / submitted		
52. Permit available / current		
53. Permit suspended / revoked		
54. Voluntary condemnation		
55. Impound		

DAD80K3HF 8/29/2019 V 1.21 Page 1 of 3



County of Riverside DEPARTMENT OF ENVIRONMENTAL HEALTH

www.rivcoeh.org

FOOD ESTABLISHMENT INSPECTION FORM

FACILITY NAME		PERMIT#
Bear Valley Market & Liquor	8/23/2019	PR0055483

24. VERMIN PROOFING, AIR CURTAINS, SELF-CLOSING DOORS

POINTS

Inspector Comments: The front doors were closed in between use at this time, but the air curtain was not operating. Properly repair this air curtain to ensure it is fully operable.

Violation Description: Each food facility shall be constructed, equipped, maintained, and operated to prevent the entrance and harborage of animals, including birds and vermin. (114259, 114259.2, 114259.3)

34. UTENSILS AND EQUIPMENT APPROVED, GOOD REPAIR

POINTS

Inspector Comments: Properly repair the water leakage observed at the bottom corner of the ice machine.

1

Violation Description: All utensils and equipment shall be approved and in good repair. (114130, 114130.1-114130.6, 114132, 114133, 114137, 114177, 114177, 114257)

36. EQUIPMENT / UTENSILS PROPERLY INSTALLED, CLEAN:ADEQUATE CAPACITY

POINTS

Inspector Comments: Clean and maintain the slight accumulation of grime at the bottom corner of the inside panel to the ice machine.

1

Violation Description: All utensils and equipment shall be clean and installed in an approved manner. Equipment type and quantity shall be adequate for the operation.(114115, 114130.3, 114139, 114153, 114163, 114165, 114167, 114169, 114175, 114180, 114182, 114257)

41. PLUMBING: PROPERLY INSTALLED, GOOD REPAIR

POINTS

0

Inspector Comments: Work is scheduled to properly elevate the outlet pipe from the meat department walk-in refrigerator for an approved air gap. The piping next to the ice machine was observed to be properly elevated.

Violation Description: All plumbing shall be installed in compliance with local plumbing ordinances, shall be maintained so as to prevent any contamination, and shall be kept clean, fully operative, and in good repair. All food-related equipment drain lines must discharge through an approved indirect connection. Any hose used for conveying potable water shall be made from approved material and used for no other purpose. (114171, 114189.1, 114190, 114192(b,c), 114193, 114193.1, 114199, 114201, 114269)

45. FLOORS, WALLS, CEILING: GOOD REPAIR / FULLY ENCLOSED

POINTS

Inspector Comments: Touch-up repairs/resurfacing have been made to the flooring in the backroom. The remaining areas in the meat department and walk-in to be monitored for proper resurfacing/replacement.



V1.21 DAD80K3HF 8/29/2019 3:36 am Page 2 of 3



County of Riverside DEPARTMENT OF ENVIRONMENTAL HEALTH

www.rivcoeh.org

FOOD ESTABLISHMENT INSPECTION FORM

FACILITY NAME	DATE	PERMIT#
Bear Valley Market & Liquor	8/23/2019	PR0055483

Overall Inspection Comments

Application and permit fee of \$1005.00 collected at time of inspection via check (#1989). OCR #A3817282 given at time of inspection. Revised Notice of Decision delivered at time of inspection. Facility approved to operate pending approval from all other agencies. Re-inspection conducted to verify all previous violations noted on 08/21/2019 inspection report have been corrected. At this time, facility has met the minimum requirements as set for the by the California Health and Safety Code (A=97). "A" card posted. Facility Closed sign removed. Impound tag removed from the front deli display case. Unit holding at 40F at this time. Joint inspection with inspector P. Sinclair.

Did you know that effective January 1, 2018, the California Health and Safety Code was amended to make it easier for food facilities to donate food? Please consider donating your excess food product to a local food bank, pantry, or soup kitchen. As a good faith food donor, you are protected from civil and criminal liability if the food product later causes harm to its recipient, unless the injury is a direct result of gross negligence or intentional misconduct in the preparation or handling of the donated food. See Section 171425 of the Civil Code and Sections 114432 to 114434 inclusive of the Health and Safety Code. For more information visit our website at www.rivcoeh.org.

	_
Signature	
4	1an
Abraham H.	Antonio Islas
Person in Charge	Environmental Health Specialist
08/23/2019	08/23/2019

V 1.21 DAD80K3HF 8/29/2019 3:36 am Page 3 of 3

REASONS FOR IMMEDIATE CLOSURE OF A FOOD FACILITY

Per California Health and Safety Code Section 114409 (a):

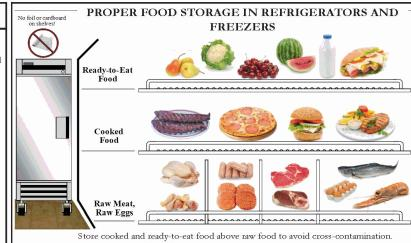
"If any imminent health hazard is found, unless the hazard is immediately corrected, an enforcement officer may temporarily suspend the permit and order the food facility immediately closed."

A food facility may be closed for any of the following reasons:

- · Overflowing sewage (inside or outside the facility)
- · No potable water
- · No hot water
- No electricity
- · Rodent or insect infestation
- · Any other conditions at the facility that may create an imminent public health risk

In addition to the reasons above, Per California Heath and Safety Code Section 114411:

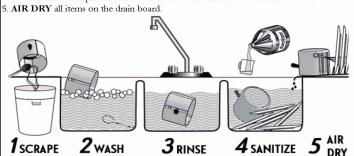
"The enforcement agency may, after providing opportunity for a hearing, modify, suspend, or revoke a permit for serious or repeated violations of any requirement of this part or for interference in the performance of the duty of the enforcement officer.3



Keep all food covered to prevent contamination

MANUAL SANITIZING OF EQUIPMENT AND UTENSILS USING A THREE COMPARTMENT SINK

- 1. SCRAPE, clean, or soak items as necessary before washing.
- 2. WASH items in detergent and hot water of at least 100°F in the first sink.
- RINSE items in clear water in the second sink.
- 4. SANITIZE by submerging each item in a sanitizing solution in the third sink. Use one of the following sanitizing methods:
 - 100ppm of a chlorine based sanitizer for a minimum of 30 seconds in the solution
 - · 200ppm of a quaternary ammonium based sanitizer for a minimum of 60 seconds
 - · 25ppm of an iodine based sanitizer for a minimum of 60 seconds in the solution
 - Water at a temperature of 171°F for a minimum of 30 seconds in solution



PROPER COOLING OF FOOD IN YOUR FACILITY

Potentially hazardous foods should always be rapodly cooled.

TIME IS THE KEY FACTOR IN PROPER COOLING

- Foods must cool from 135°F to 70°F in 2 hours or less
- Foods must cool from 70°F to 41°F in 4 hours or less

Use one of the following methods to cool food properly:

- Break large foods down into smaller portions and place in shallow pans no more than 4 inches deep. Metal pans cool better than glass or plastic pans.
- Add ice as an ingredient to replace water used in the recipe.
- Place foods within an ice bath and frequently stir the foods to speed the cooling process
- Loosely cover foods so that heat and steam can escape during cooling.
- Arrange containers within a refrigeration unit so that air can flow properly around
- Use special equipment like chill paddles or blast chillers to rapidly bring down food temperature

Use an accurate thermometer to verify the food is being cooled within proper timeframes



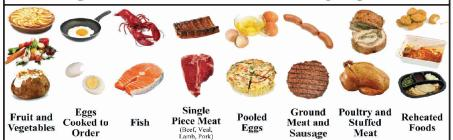
PROPER FOOD THAWING METHODS

- Under refrigeration
- In a microwave oven on "defrost" Submerged under cold running water in an approved
 - preparation sink for no longer than 2 hours As part of the cooking process



INTERNAL COOKING TEMPERATURES

Use a probe thermometer to take internal cooking temperatures



Food temperature cannot be felt - use your probe thermometer!

155°F

for 15 seconds

145°F

for 15 seconds



FOR QUESTIONS OR COMMENTS CONTACT YOUR LOCAL AREA OFFICE

165°F

BLYTHE

145°F

260 N Broadway Blythe, CA 92225 Phone 760-921-5090 Fax 760-921-5085

CORONA 2275 S Main St #204 Corona, CA 92882 Phone 951-273-9140

Fax 951-520-8319

145°F

for 15 seconds

HEMET 800 S Sanderson Ave #200 Hemet, CA 92545 Phone 951-766-2824 Fax 951-766-7874

INDIO

155°F

47-950 Arabia St #A Indio, CA 92201 Phone 760-863-8287 Fax 760-863-8303

MURRIETA

165°F

30135 Technology Dr #250 Murrieta, CA 92563 Phone 951-461-0284 Fax 951-461-0245

PALM SPRINGS

554 S Paseo Dorotea Palm Springs, CA 92264 Phone 760-320-1048 Fax 760-320-1470

RIVERSIDE

4065 County Circle Dr #104 Riverside, CA 92503 Phone 951-358-5172 Fax 951-358-5017

DES-31 (REV 10/18)

135°F