

County of Riverside DEPARTMENT OF ENVIRONMENTAL HEALTH

www.rivcoeh.org

FOOD ESTABLISHMENT INSPECTION FORM

FACILITY NAME Alberto's Mexican Food/The Munchies					DATE 6/27/2019	TIME IN 11:30 AM		TIME OUT 12:30 PM			
				ACILITY DESCRIPTION Not Applicable							
PERMIT HOLDER					EMAIL						
Juan Alberto Abarca Chavez					josevelasco2	4@gmail.com		Major Vi	olations	0	
PERMIT #	EXPIRATION DATE	SERVICE	REINSPECTION DATE	FACILITY PHONE #	PE	DISTRICT	INSPECTOR NAME				
PR0057189	09/30/2019	Follow-up inspection	Next Routine	(951)245-7646	3621	0044	Diana Garcia		Points De	ducted	3

The conditions listed below correspond to violations of the California Health and Safety Code and/or Riverside County Ordinances and must be corrected as indicated by the enforcement officer. The Department of Environmental Health appreciates your cooperation.

Failure to correct listed violation(s) prior to the designated compliance date may necessitate an additional reinspection at a charge determined by Riverside County Ordinance 640.

Major / Minor Violations: Major Violations are those that pose an imminent risk to public health and warrant immediate closure of the food facility or immediate correction. Minor Violations are those violations that do not pose an imminent public health risk, but do warrant correction. GRADE REPRESENTS THE FOLLOWING RANGES: A = 100-90 Passed inspection / meets minimum health standards. B = 89-80 Did not pass inspection / does not meet minimum health standards. C = 79-0 Failed inspection / conditions exist which may pose a potential or actual threat to public health and safety. The facility is required to display a grade card in a conspicuous place selected by the Enforcement Officer. The grade card shall not be concealed and can only be removed or relocated by the Enforcement Officer per County Ordinance 492 / County Code Section 8.40.020



In = In compliance

+ COS = Corrected on-site

N/O = Not observed

N/A = Not applicable

OUT = Out of compliance

\cup			•			
			DEMONSTRATION OF KNOWLEDGE	cos	MAJ	OUT
(In)		N/A	1. Food safety certification			2
			Gerardo Mendoza/Serv Safe/7-19-19			
			EMPLOYEE HEALTH AND HYGIENIC PRACTICES			
ln			2. Communicable disease; reporting, restrictions and exclusions		4	
ln	N/O		3. No persistent discharge from eyes, nose, and mouth			2
ln	N/O		4. Proper eating, tasting, drinking or tobacco use			2
			PREVENTING CONTAMINATION BY HANDS			
(E)	N/O		5. Hands clean and properly washed; gloves used properly		4	2
(ln)			6. Adequate handwashing facilities supplied and accessible			2
			TIME AND TEMPERATURE RELATIONSHIPS			
(E)	N/O	N/A	7. Proper hot and cold holding temperatures		4	2
In	N/O	N/A	8. Time as a public health control; procedures and records		4	2
In	N/O	N/A	9. Proper cooling methods		4	2
(E)	N/O	N/A	10. Proper cooking time and temperature		4	2
ln	N/O	N/A	11. Proper reheating procedures for hot holding		4	
			PROTECTION FROM CONTAMINATION			
In	N/O	N/A	12. Returned and re-service of food			2
ln			13. Food: unadulterated, no spoilage, no contamination		4	2
(ln)	N/O	N/A	14. Food contact surfaces: clean and sanitized		4	2
			200 ppm of quaternary ammonia /			

			FOOD FROM APPROVED SOURCES	cos	MAJ	OUT
ln			15. Food obtained from approved sources		4	2
In	N/O	N/A	16. Compliance with shell stock tags, condition, display			2
In	N/O	N/A	17. Compliance with Gulf Oyster regulations			2
			CONFORMANCE WITH APPROVED PROCEDURES			
In		N/A	18. Compliance with variance, specialized process, and HACCP			2
			plan CONSUMER ADVISORY			
In		(N/A	19. Written disclosure and reminder statements provided for raw or			1
"		•	undercooked foods			'
			SCHOOL AND HEALTHCARE PROHIBITED FOODS			
In		N/A	20. Licensed health care facilities / public and private schools; prohibited foods not offered		4	2
			WATER / HOT WATER			
(h)			21. Hot and cold water available		4	2
			Water Temperature 126F at the 3 compartment sink°F	•		
			LIQUID WASTE DISPOSAL			
(h)			22. Sewage and wastewater properly disposed		4	2
			VERMIN			
(h)			23. No rodents, insects, birds, or animals		4	2
In		N/A	24. Vermin proofing, air curtains, self-closing doors			1

SUPERVISION / PERSONAL CLEANLINESS	OUT
25. Person in charge present and performs duties, demostration of knowledge	2
26. Personal cleanliness and hair restraints	1
GENERAL FOOD SAFETY REQUIREMENTS	
27. Approved thawing methods, frozen food storage	1
28. Food separated and protected from contamination	2
29. Washing fruits and vegetables	1
30. Toxic substances properly identified, stored, used	1
FOOD STORAGE / DISPLAY / SERVICE	
31. Adequate food storage; food storage containers identified	1
32. Consumer self-service	1
33. Food properly labeled; honestly presented; menu labeling	1

EQUIPMENT / UTENSILS / LINENS	OUT
34. Utensils and equipment approved, good repair	1
 Warewashing: installed, maintained, proper use, test materials 	0
36. Equipment / utensils: installed, clean, adequate capacity	1
37. Equipment, utensils, and linens: storage and use	1
38. Adequate ventilation and lighting; designated areas, use	1
39. Thermometers provided and accurate	1
40. Wiping cloths: properly used and stored	1
PHYSICAL FACILITIES	
41. Plumbing: properly installed, good repair	1
42. Refuse properly disposed; facilities maintained	1
43. Toilet facilities: properly constructed, supplied, cleaned	1
44. Premises; personal item storage and cleaning item storage	1

PERMANENT FOOD FACILITIES	OUT
45. Floors, walls, ceilings: good repair / fully enclosed	0
46. Floors, walls, and ceilings: clean	1
47. No unapproved private homes / living or sleeping quarters	1
SIGNS / REQUIREMENTS	
48. Last inspection report available	
49. Food Handler certifications available, current, and complete	1
50. Grade card and signs posted, visible	
COMPLIANCE AND ENFORCEMENT	
51. Plans approved / submitted	
52. Permit available / current	
53. Permit suspended / revoked	
54. Voluntary condemnation	
55. Impound	

DA1H8VXFP 6/28/2019 V 1.21 Page 1 of 3



County of Riverside DEPARTMENT OF ENVIRONMENTAL HEALTH

www.rivcoeh.org

FOOD ESTABLISHMENT INSPECTION FORM

FACILITY NAME	DATE	PERMIT#
Alberto's Mexican Food/The Munchies	6/27/2019	PR0057189

24. VERMIN PROOFING, AIR CURTAINS, SELF-CLOSING DOORS

POINTS

Inspector Comments: -Repair the back door to be fully self closing. Door hits the frame before latching. Operator stated a new door has been ordered.

Violation Description: Each food facility shall be constructed, equipped, maintained, and operated to prevent the entrance and harborage of animals, including birds and vermin. (114259, 114259.2, 114259.3)

34. UTENSILS AND EQUIPMENT APPROVED, GOOD REPAIR

POINTS

Inspector Comments:

NOTE: Eliminate the gaps between the filters at the hood. Replace the filters if necessary.

Violation Description: All utensils and equipment shall be approved and in good repair. (114130, 114130.1-114130.6, 114132, 114133, 114137, 114177, 114177, 114257)

35. WAREWASHING; INSTALLED, MAINTAINED. PROPER USE, TEST MATERIALS

POINTS

Inspector Comments

-The facility has the incorrect test strips. The test strips on site are to measure the acidity (pH) in food. Obtain test strips to ensure sanitizer is at 200 ppm of quaternary ammonia.

Violation Description: Food facilities that prepare food shall have approved warewashing equipment. Testing equipment and materials shall be provided to measure the wash water temperature and applicable sanitization method. (114067(g), 114099, 114099.3, 114099.5, 114101(a), 114101.1, 114101.2, 114103, 114107, 114125)

36. EQUIPMENT / UTENSILS PROPERLY INSTALLED, CLEAN; ADEQUATE CAPACITY

POINTS

Inspector Comments:

NOTE: Clean and maintain the dusty fan covers inside the walk in cooler and the gaskets to the coolers.

Violation Description: All utensils and equipment shall be clean and installed in an approved manner. Equipment type and quantity shall be adequate for the operation.(114115, 114130.3, 114139, 114153, 114163, 114165, 114167, 114169, 114175, 114180, 114182, 114257)

42. REFUSE PROPERLY DISPOSED: FACILITIES MAINTAINED

POINTS

Inspector Comments:

NOTE: Continue to clean the refuse floor. A power wash is recommended.

Violation Description: All food waste and rubbish shall be kept in leakproof and rodent-proof containers. Containers shall be covered at all times. All waste must be removed and disposed of as frequently as necessary to prevent a nuisance. The exterior premises of each food facility shall be kept clean and free of litter and rubbish. (114244, 114245, 114245.1, 114245.2, 114245.3, 114245.4, 114245.5, 114245.7, 114257.1)

45. FLOORS, WALLS, CEILING: GOOD REPAIR / FULLY ENCLOSED

POINTS

Inspector Comments:



- -Observed some gaps in between the ceiling panels. Operator was able to cover most of the gaps. Continue to eliminate any gaps in the ceiling to prevent vermin entry.
- -Observed gaps between the wall and FRP by the back prep table. Secure the FRP and eliminate any gaps to prevent harborage of vermin.
- -Cover the hole where there is a missing ceiling vent in the break room/office.
- -Secure the metal ramp at the walk in freezer entrance. Water is building up underneath the ramp and is released onto the floor when stepped on.
- -Clean and maintain the ceiling panels by the hood. Ceiling panels are a tan color. Ensure ceiling panels are off white color.
- -Observed cracking caulking/gaps between the wall and the cove base throughout the facility. Eliminate any cracks or crevices to prevent vermin entry.
- -Observed low grout throughout the facility. Regrout the facility to ensure floors are smooth and easily cleanable.
- -Replace the cove base missing a the corner of the walk in cooler door on the left side and inside the women's restroom.
- **Facility may have six months to make flooring repairs.

Violation Description: The floors, walls, ceilings finishes must be of an approved material, durable, smooth, nonabsorbent, and easily cleanable. Food facilities shall be fully enclosed. (114143 (d), 114257, 114266, 114268, 114271, 114272)

V 1.21 DA1H8VXFP 6/28/2019 3:30 am Page 2 of 3



County of Riverside DEPARTMENT OF ENVIRONMENTAL HEALTH

www.rivcoeh.org

FOOD ESTABLISHMENT INSPECTION FORM

FACILITY NAME	DATE	PERMIT#
Alberto's Mexican Food/The Munchies	6/27/2019	PR0057189

Overall Inspection Comments

Facility was resinspected due to a downgrade on 6/13/2019. All previous violations have been corrected except those listed on this report. Facility has met the minimum requirements of the California Health and Safety Code; "B" grade card removed, "A" card posted.

Did you know that effective January 1, 2018, the California Health and Safety Code was amended to make it easier for food facilities to donate food? Please consider donating your excess food product to a local food bank, pantry, or soup kitchen. As a good faith food donor, you are protected from civil and criminal liability if the food product later causes harm to its recipient, unless the injury is a direct result of gross negligence or intentional misconduct in the preparation or handling of the donated food. See Section 171425 of the Civil Code and Sections 114432 to 114434 inclusive of the Health and Safety Code. For more information visit our website at www.rivcoeh.org.

Signature	
Marhelly (A	Diana Direcci
Marbella Cervantes	Diana Garcia
Person in Charge	Environmental Health Specialist
06/27/2019	06/27/2019

V 1.21 DA1H8VXFP 6/28/2019 3:30 am Page 3 of 3

REASONS FOR IMMEDIATE CLOSURE OF A FOOD FACILITY

Per California Health and Safety Code Section 114409 (a):

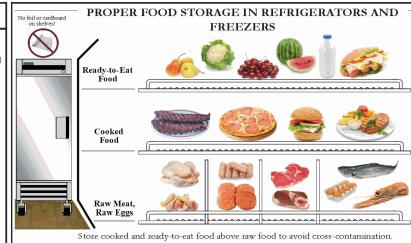
"If any imminent health hazard is found, unless the hazard is immediately corrected, an enforcement officer may temporarily suspend the permit and order the food facility immediately closed."

A food facility may be closed for any of the following reasons:

- · Overflowing sewage (inside or outside the facility)
- · No potable water
- · No hot water
- No electricity
- · Rodent or insect infestation
- · Any other conditions at the facility that may create an imminent public health risk

In addition to the reasons above, Per California Heath and Safety Code Section 114411:

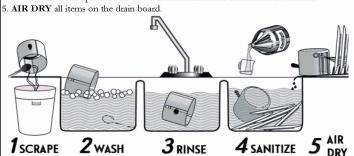
"The enforcement agency may, after providing opportunity for a hearing, modify, suspend, or revoke a permit for serious or repeated violations of any requirement of this part or for interference in the performance of the duty of the enforcement officer.3



Keep all food covered to prevent contamination

MANUAL SANITIZING OF EQUIPMENT AND UTENSILS USING A THREE COMPARTMENT SINK

- 1. SCRAPE, clean, or soak items as necessary before washing.
- 2. WASH items in detergent and hot water of at least 100°F in the first sink.
- RINSE items in clear water in the second sink.
- 4. SANITIZE by submerging each item in a sanitizing solution in the third sink. Use one of the following sanitizing methods:
 - 100ppm of a chlorine based sanitizer for a minimum of 30 seconds in the solution
 - · 200ppm of a quaternary ammonium based sanitizer for a minimum of 60 seconds
 - · 25ppm of an iodine based sanitizer for a minimum of 60 seconds in the solution
 - Water at a temperature of 171°F for a minimum of 30 seconds in solution



PROPER COOLING OF FOOD IN YOUR FACILITY

Potentially hazardous foods should always be rapodly cooled.

TIME IS THE KEY FACTOR IN PROPER COOLING

- Foods must cool from 135°F to 70°F in 2 hours or less
- Foods must cool from 70°F to 41°F in 4 hours or less

Use one of the following methods to cool food properly:

- Break large foods down into smaller portions and place in shallow pans no more than 4 inches deep. Metal pans cool better than glass or plastic pans.
- Add ice as an ingredient to replace water used in the recipe.
- Place foods within an ice bath and frequently stir the foods to speed the cooling process
- Loosely cover foods so that heat and steam can escape during cooling.
- Arrange containers within a refrigeration unit so that air can flow properly around
- Use special equipment like chill paddles or blast chillers to rapidly bring down food temperature

Use an accurate thermometer to verify the food is being cooled within proper timeframes



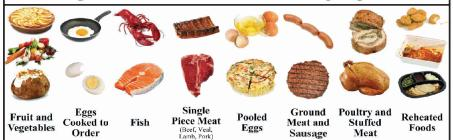
PROPER FOOD THAWING METHODS

- Under refrigeration
- In a microwave oven on "defrost" Submerged under cold running water in an approved
 - preparation sink for no longer than 2 hours As part of the cooking process



INTERNAL COOKING TEMPERATURES

Use a probe thermometer to take internal cooking temperatures



Food temperature cannot be felt - use your probe thermometer!

155°F

for 15 seconds

145°F

for 15 seconds



FOR QUESTIONS OR COMMENTS CONTACT YOUR LOCAL AREA OFFICE

165°F

BLYTHE

145°F

260 N Broadway Blythe, CA 92225 Phone 760-921-5090 Fax 760-921-5085

CORONA 2275 S Main St #204 Corona, CA 92882 Phone 951-273-9140

Fax 951-520-8319

145°F

for 15 seconds

HEMET 800 S Sanderson Ave #200 Hemet, CA 92545 Phone 951-766-2824 Fax 951-766-7874

INDIO

155°F

47-950 Arabia St #A Indio, CA 92201 Phone 760-863-8287 Fax 760-863-8303

MURRIETA

165°F

30135 Technology Dr #250 Murrieta, CA 92563 Phone 951-461-0284 Fax 951-461-0245

PALM SPRINGS

554 S Paseo Dorotea Palm Springs, CA 92264 Phone 760-320-1048 Fax 760-320-1470

RIVERSIDE

4065 County Circle Dr #104 Riverside, CA 92503 Phone 951-358-5172 Fax 951-358-5017

DES-31 (REV 10/18)

135°F