

County of Riverside DEPARTMENT OF ENVIRONMENTAL HEALTH

www.rivcoeh.org

FOOD ESTABLISHMENT INSPECTION FORM

FACILITY NAME Birrieria El Chivito						DATE 11/16/2020	TIME OUT 3:15 PM				
						cility description of Applicable					
PERMIT HOLDER					EMAIL						
El Chivito Inc					mariscosgue	ro@gmail.com		Major Vi	olations	2	
PERMIT #	EXPIRATION DATE	SERVICE	REINSPECTION DATE	FACILITY PHONE #	PE	DISTRICT	INSPECTOR NAME				
PR0064696	12/31/2022	Routine inspection	3/16/2021	Not Captured	3620	0053	Jason Roy		Points De	ducted	15

The conditions listed below correspond to violations of the California Health and Safety Code and/or Riverside County Ordinances and must be corrected as indicated by the enforcement officer. The Department of Environmental Health appreciates your cooperation.

Failure to correct listed violation(s) prior to the designated compliance date may necessitate an additional reinspection at a charge determined by Riverside County Ordinance 640.

Major / Minor Violations: Major Violations are those that pose an imminent risk to public health and warrant immediate closure of the food facility or immediate correction. Minor Violations are those violations that do not pose an imminent public health risk, but do warrant correction. GRADE REPRESENTS THE FOLLOWING RANGES: A = 100-90 Passed inspection / meets minimum health standards. B = 89-80 Did not pass inspection / does not meet minimum health standards. C = 79-0 Failed inspection / conditions exist which may pose a potential or actual threat to public health and safety. The facility is required to display a grade card in a conspicuous place selected by the Enforcement Officer. The grade card shall not be concealed and can only be removed or relocated by the Enforcement Officer per County Ordinance 492 / County Code Section 8.40.020



SCORE 85

OUT = Out of compliance

+ COS = Corrected on-site N/O = Not observed In = In compliance DEMONSTRATION OF KNOWLEDGE COS MAJ OUT (In) 1. Food safety certification Robert Carbajal/Serv Safe/8-17-22

			EMPLOYEE HEALTH AND HYGIENIC PRACTICES		
(E)			2. Communicable disease; reporting, restrictions and exclusions	4	
ln N/O			3. No persistent discharge from eyes, nose, and mouth		2
	N/O		4. Proper eating, tasting, drinking or tobacco use		2
			PREVENTING CONTAMINATION BY HANDS		
ln	N/O		5. Hands clean and properly washed; gloves used properly	4	2
(E)			6. Adequate handwashing facilities supplied and accessible		2
			TIME AND TEMPERATURE RELATIONSHIPS		
In	N/O	N/A	7. Proper hot and cold holding temperatures	4	2
In	N/O	N/A	8. Time as a public health control; procedures and records	4	2
In	N/O	N/A	9. Proper cooling methods	4	2
(=)	N/O	N/A	10. Proper cooking time and temperature	4	2
In	N/O	N/A	11. Proper reheating procedures for hot holding	4	
			PROTECTION FROM CONTAMINATION		
In	N/O	N/A	12. Returned and re-service of food		2
<u>(E)</u>			13. Food: unadulterated, no spoilage, no contamination	4	2
ln	N/O	N/A	14. Food contact surfaces: clean and sanitized	4	2
ı					

			FOOD FROM APPROVED SOURCES	cos	MAJ	OUT
(ln)			15. Food obtained from approved sources		4	2
In	N/O	N/A	16. Compliance with shell stock tags, condition, display			2
In	N/O	N/A	17. Compliance with Gulf Oyster regulations			2
			CONFORMANCE WITH APPROVED PROCEDURES			
In		N/A	18. Compliance with variance, specialized process, and HACCP plan			2
			CONSUMER ADVISORY			
In		(N/A	Written disclosure and reminder statements provided for raw or undercooked foods			1
			SCHOOL AND HEALTHCARE PROHIBITED FOODS			
ln		N/A	20. Licensed health care facilities / public and private schools; prohibited foods not offered		4	2
			WATER / HOT WATER			
ln			21. Hot and cold water available		4	2
			Water Temperature 78F°F			
			LIQUID WASTE DISPOSAL			
(h)			22. Sewage and wastewater properly disposed		4	2
			VERMIN			
ln			23. No rodents, insects, birds, or animals		4	2
(In)		N/A	24. Vermin proofing, air curtains, self-closing doors			1

N/A = Not applicable

SUPERVISION / PERSONAL CLEANLINESS	OUT	I
25. Person in charge present and performs duties, demostration of knowledge	2	ŀ
26. Personal cleanliness and hair restraints	1	ŀ
GENERAL FOOD SAFETY REQUIREMENTS		l
27. Approved thawing methods, frozen food storage	1	l
28. Food separated and protected from contamination	2	I
29. Washing fruits and vegetables	1	Ì
30. Toxic substances properly identified, stored, used	1	Ì
FOOD STORAGE / DISPLAY / SERVICE		l
31. Adequate food storage; food storage containers identified	1	ľ
32. Consumer self-service	1	İ
33. Food properly labeled; honestly presented; menu labeling	1	l

EQUIPMENT / UTENSILS / LINENS	OUT
34. Utensils and equipment approved, good repair	G
35. Warewashing: installed, maintained, proper use, test materials	1
36. Equipment / utensils: installed, clean, adequate capacity	1
37. Equipment, utensils, and linens: storage and use	1
38. Adequate ventilation and lighting; designated areas, use	1
39. Thermometers provided and accurate	1
40. Wiping cloths: properly used and stored	1
PHYSICAL FACILITIES	
41. Plumbing: properly installed, good repair	1
42. Refuse properly disposed; facilities maintained	1
43. Toilet facilities: properly constructed, supplied, cleaned	1
44. Premises; personal item storage and cleaning item storage	0

PERMANENT FOOD FACILITIES	OUT		
45. Floors, walls, ceilings: good repair / fully enclosed	1		
46. Floors, walls, and ceilings: clean	1		
47. No unapproved private homes / living or sleeping quarters	1		
SIGNS / REQUIREMENTS			
48. Last inspection report available			
49. Food Handler certifications available, current, and complete	1		
50. Grade card and signs posted, visible			
COMPLIANCE AND ENFORCEMENT			
51. Plans approved / submitted			
52. Permit available / current			
53. Permit suspended / revoked			
54. Voluntary condemnation			
55. Impound			

DA0HLTSBP 10/30/2022 4:50 PM V 1.23 Page 1 of 3



County of Riverside DEPARTMENT OF ENVIRONMENTAL HEALTH

www.rivcoeh.org

FOOD ESTABLISHMENT INSPECTION FORM

FACILITY NAME		PERMIT#
Birrieria El Chivito	11/16/2020	PR0064696

7. PROPER HOT & COLD HOLDING TEMPERATURES

⚠ CRITICAL ⚠



Inspector Comments: Cooked meat (80F) must not be left out to cool at room temperature. All cooked potentially hazardous food must be rapidly cooled using an ice bath before it is placed into the refrigerator. Temperature control must be maintained(41F) for cold holding and 135F or above for hot holding. Repeat violation from last routine inspection. Instruction and demonstration of rapid cooling technique provided.

Violation Description: Potentially hazardous food shall be held at or below 41°F / 45°F or at or above 135°F. Potentially hazardous food removed from proper holding temperature during preparation must be returned to proper temperature within 2 hours. Potentially hazardous food shall be received at proper temperature without evidence of temperature abuse. (113996, 113998, 114037)

9. PROPER COOLING METHODS

POINTS

Inspector Comments: Cooked soup was observed in plastic pails while cooling at room temperature. This food must be rapidly cooled using the same technique that was demonstrated with the cooked meat. Repeat violation.

Violation Description: All potentially hazardous food shall be rapidly cooled from 135°F to 70°F within 2 hours, and then from 70°F to 41°F, within 4 hours. Cooling shall be by one or more of the following methods: in shallow containers; separating food into smaller portions; adding ice as an ingredient; using an ice bath, stirring frequently; using rapid cooling equipment; or, using containers that facilitate heat transfer. (114002, 114002.1)

21. HOT AND COLD WATER AVAILABLE

POINTS

Inspector Comments: Facility does not have hot water supplied. Water Heater is non functional. Repair immediately.

2

Violation Description: An adequate, protected, pressurized, potable supply of hot water and cold water shall be provided at all times. Hot water of at least 120°F must be provided for facilities with unpackaged food or packaged potentially hazardous food. Handwashing facilities shall be equipped to provide warm water for at least 15 seconds. (113953(c), 114189, 114192 (a,d), 114192.1, 114195)

28. FOOD SEPARATED AND PROTECTED FROM CONTAMINATION

POINTS

Inspector Comments: Several open bags of bulk food were observed open. These bags are to be placed into approved storage containers with tight fitting lids.

2

Violation Description: All food shall be separated and protected from contamination. (113984, 113986, 114060, 114067(a, d, e), 114069(a, d), 114073, 114077, 114089.1(c), 114143(c))

34. UTENSILS AND EQUIPMENT APPROVED, GOOD REPAIR

POINTS

1

Inspector Comments: Replace rusted shelving throughout facility. Remove cardboard from food preparation area as it is not approved for use. Repair leg of food preparation table cook line and discontinue using tin can for support. Provide approved scoops for bulk food dispensing, discontinue the use od styrofoam cups

Violation Description: All utensils and equipment shall be approved and in good repair. (114130, 114130.1-114130.6, 114132, 114133, 114137, 114175, 114177, 114257)

37. EQUIPMENT, UTENSILS, LINENS: STORAGE AND USE

POINTS

Inspector Comments: Do not wedge cutting knives between food preparation table and reach in refrigerator. Store all in use utensils in approved manner. Also, do not store utensils on top of refrigeration units. Store on approved shelving.

Violation Description: Utensils and equipment shall be handled and stored in an approved manner, protected from contamination. All clean and soiled linen shall be properly stored. (114067(h), 114074, 114081, 114083, 114119, 114121, 114143(a-b), 114161, 114172, 114178, 114179, 114185, 114185.2, 114185.3, 114185.4, 114185.5)

V 1.23 DAOHLTSBP 10/30/2022 4:50 PM Page 2 of 3



County of Riverside DEPARTMENT OF ENVIRONMENTAL HEALTH

www.rivcoeh.org

FOOD ESTABLISHMENT INSPECTION FORM

FACILITY NAME	DATE	PERMIT#
Birrieria El Chivito	11/16/2020	PR0064696

44. PREMISES; PERSONAL ITEM STORAGE AND CLEANING ITEM STORAGE

POINTS

Inspector Comments: Relocate personals(drinks) from food preparation table to separate area.

Violation Description: Lockers or another approved area for personal belongings shall be provided. The premises of each food facility shall be kept clean and free of litter and items that are unnecessary to the operation or maintenance of the facility. At least one janitorial sink with hot and cold running water shall be provided. Cleaning supplies and equipment shall be stored separate from food and food-related areas. Mops shall be stored in such a way that allows air-drying. (114123, 114256, 114256.1, 114256.2, 114256.4, 114279, 114281, 114282)

Overall Inspection Comments

Facility is hereby closed as a result of no hot water supply. Hot water supply must be restored before facility will be allowed to reopen. Also, facility has failed to meet the minimum standards established by the Health and Safety Code. 'A' card has been removed, and 'B' card posted. 'B' card is not to be removed until permission is granted by this department. Facility closed sign is to remain posted until removed by an agent of this department. Contact Jason E. Roy at 951-445-7895 should questions arise.

Did you know that effective January 1, 2018, the California Health and Safety Code was amended to make it easier for food facilities to donate food? Please consider donating your excess food product to a local food bank, pantry, or soup kitchen. As a good faith food donor, you are protected from civil and criminal liability if the food product later causes harm to its recipient, unless the injury is a direct result of gross negligence or intentional misconduct in the preparation or handling of the donated food. See Section 171425 of the Civil Code and Sections 114432 to 114434 inclusive of the Health and Safety Code. For more information visit our website at www.rivcoeh.org.

inclusive of the Health and Safety Code. For more information	mation visit our website at www.rivcoeh.org.		
Signature			
lillano	an		
Lily	Jason Roy		
Person in Charge	Environmental Health Specialist		
11/16/2020	11/16/2020		

V 1.23 DAOHLTSBP 10/30/2022 4:50 PM Page 3 of 3

REASONS FOR IMMEDIATE CLOSURE OF A FOOD FACILITY

Per California Health and Safety Code Section 114409 (a):

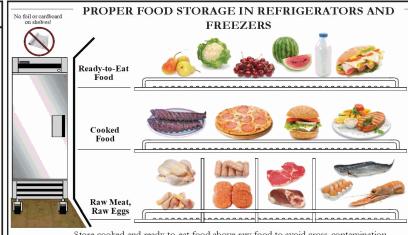
"If any imminent health hazard is found, unless the hazard is immediately corrected, an enforcement officer may temporarily suspend the permit and order the food facility immediately closed."

A food facility may be closed for any of the following reasons:

- · Overflowing sewage (inside or outside the facility)
- · No potable water
- · No hot water
- · No electricity
- · Rodent or insect infestation
- Any other conditions at the facility that may create an imminent public health risk

In addition to the reasons above, Per California Heath and Safety Code Section 114411:

"The enforcement agency may, after providing opportunity for a hearing, modify, suspend, or revoke a permit for serious or repeated violations of any requirement of this part or for interference in the performance of the duty of the enforcement officer."



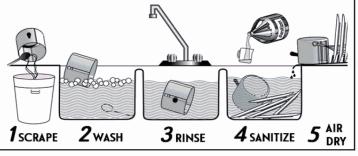
Store cooked and ready-to-eat food above raw food to avoid cross-contamination.

Keep all food covered to prevent contamination

MANUAL SANITIZING OF EQUIPMENT AND UTENSILS USING A THREE COMPARTMENT SINK

- 1. SCRAPE, clean, or soak items as necessary before washing.
- 2. WASH items in detergent and hot water of at least 100°F in the first sink.
- 3. RINSE items in clear water in the second sink
- 4. SANITIZE by submerging each item in a sanitizing solution in the third sink. Use one of the following sanitizing methods:
 - \bullet 100ppm of a chlorine based sanitizer for a minimum of 30 seconds in the solution
 - 200ppm of a quaternary ammonium based sanitizer for a minimum of 60 seconds in the solution
 - \bullet 25ppm of an iodine based sanitizer for a minimum of 60 seconds in the solution
 - Water at a temperature of 171°F for a minimum of 30 seconds in solution

5. AIR DRY all items on the drain board.



PROPER COOLING OF FOOD IN YOUR FACILITY

Potentially hazardous foods should always be rapodly cooled.

TIME IS THE KEY FACTOR IN PROPER COOLING

- Foods must cool from 135°F to 70°F in 2 hours or less
- Foods must cool from 70°F to 41°F in 4 hours or less

Use one of the following methods to cool food properly:

- Break large foods down into smaller portions and place in shallow pans no more than 4 inches deep. Metal pans cool better than glass or plastic pans.
- Add ice as an ingredient to replace water used in the recipe.
- Place foods within an ice bath and frequently stir the foods to speed the cooling process.
- · Loosely cover foods so that heat and steam can escape during cooling.
- Arrange containers within a refrigeration unit so that air can flow properly around containers.
- Use special equipment like chill paddles or blast chillers to rapidly bring down food temperature.

Use an accurate thermometer to verify the food is being cooled within proper timeframes

PROPER FOOD THAWING METHODS

- Under refrigeration
- 2. In a microwave oven on "defrost"
 - Submerged under cold running water in an approved preparation sink for no longer than 2 hours
 - As part of the cooking process




INTERNAL COOKING TEMPERATURES

Use a probe thermometer to take internal cooking temperatures



Food temperature cannot be felt - use your probe thermometer!



FOR QUESTIONS OR COMMENTS CONTACT YOUR LOCAL AREA OFFICE

BLYTHE 60 N Broadw

260 N Broadway Blythe, CA 92225 Phone 760-921-5090 Fax 760-921-5085 CORONA 2275 S Main St #204 Corona, CA 92882 Phone 951-273-9140 Fax 951-520-8319 HEMET 800 S Sanderson Ave #200 Hemet, CA 92545 Phone 951-766-2824

Fax 951-766-7874

INDIO 47-950 Arabia St #A Indio, CA 92201 Phone 760-863-8287 Fax 760-863-8303 MURRIETA 30135 Technology Dr #250 Murrieta, CA 92563 Phone 951-461-0284 Fax 951-461-0245 PALM SPRINGS 554 S Paseo Dorotea Palm Springs, CA 92264 Phone 760-320-1048 Fax 760-320-1470 RIVERSIDE 4065 County Circle Dr #104 Riverside, CA 92503 Phone 951-358-5172 Fax 951-358-5017

DES-31 (REV 10/18)